











Fiscal Year 2018

Military Retirement Fund Audited Financial Report

November 6, 2018

# **Table of Contents**

Management's Discussion and Analysis	1
REPORTING ENTITY	
THE FUND	
General Benefit Information	2
Non-Disability Retirement from Active Service	
Disability Retirement	
Reserve Retirement	
Survivor Benefits	
Temporary Early Retirement Authority (TERA)	
Cost-of-Living Increase	
FUND RELATIONSHIPS	
Department of Veterans Affairs Benefits	
Other Federal Service	
Retired Pay to Military Compensation	
Social Security Benefits	
SIGNIFICANT CHANGES	
From FY 2017 to FY 2018	
For FY 2019 and Beyond	
PERFORMANCE MEASURES	
PROJECTED LONG-TERM HEALTH OF THE FUND	
Unified Budget of the Federal Government	
20-Year Projection	
Expected Problems	
Investments	
Management Oversight	
Anticipated Changes between the Expected and Actual Investment Rate of Return	
FINANCIAL PERFORMANCE OVERVIEW	
Financial Data	
Assets	
Liabilities	
Analysis of Systems, Controls, and Legal Compliance	
LIMITATIONS OF THE FINANCIAL STATEMENTS	
DoD Transmittal of Auditor's Opinion	26
Independent Auditor's Report	
FY 2018 Military Retirement Fund Principal Financial Statements	
Balance Sheets	
Statements of Net Cost	
Statements of Changes in Net Position	
Statements of Budgetary Resources	
FY 2018 Military Retirement Fund Footnotes to the Principal Financial Statements	42
Note 1. Significant Accounting Policies	
Note 2. Nonentity Assets	
Note 3. Fund Balance with Treasury	
Note 4. Investments	
Note 5. Accounts Receivable	
Note 6. Liabilities Not Covered by Budgetary Resources	

Note 7. Military Retirement and Other Federal Employment Benefits	
Note 8. Other Liabilities	
Note 9. Commitments and Contingencies	
Note 10. Disclosures Related to the Statements of Net Cost	
Note 11. Disclosures Related to the Statements of Changes in Net Position	
Note 12. Disclosures Related to the Statements of Budgetary Resources	59
Note 13. Reconciliation of Net Cost of Operations to Budget	
Note 14. Subsequent Events	
Other Information	61
SUMMARY OF FINANCIAL STATEMENT AUDIT AND MANAGEMENT ASSURANCE	ES 62
PAYMENT INTEGRITY	

# Management's Discussion and Analysis Summary of the Military Retirement System For the Years Ended September 30, 2018 and 2017

# **REPORTING ENTITY**

The reporting entity is the Department of Defense (DoD) Military Retirement Fund (MRF, or "Fund"). The Military Retirement System (MRS) provides benefits for military members' retirement from active duty and the reserves, disability retirement benefits, and survivor benefits. The MRF accumulates funds to finance, on an actuarial basis, the liabilities of DoD under military retirement and survivor benefit programs.

Within DoD, the operations of the MRS are jointly overseen by the:

- (1) Office of the Under Secretary of Defense (Comptroller) (OUSD(C)),
- (2) Defense Finance and Accounting Service (DFAS), and
- (3) Office of the Under Secretary of Defense for Personnel and Readiness (OUSD(P&R)).

DFAS is responsible for the accounting, investing, payment of benefits, and reporting of the MRF. The DoD Office of the Actuary (OACT) within OUSD(P&R) calculates the actuarial liability and funding requirements of the MRF. The Office of Military Personnel Policy within OUSD(P&R) issues policy related to MRS benefits. While the MRF does not have a designated Chief Financial Officer (CFO) it is overseen by the MRF Financial Management Committee (FMC), relying upon the diverse support team to collectively provide input for the efficient and effective operation of the Fund.

The Fund was established by Public Law (P.L.) 98-94 (currently Chapter 74 of Title 10, United States Code (U.S.C.)) starting October 1, 1984. The Fund is overseen by an independent, three-member Secretary of Defenseappointed DoD Board of Actuaries ("Board"). The Board is required to review valuations of the MRS, determine the method of amortizing unfunded liabilities, report annually to the Secretary of Defense, and report to the President and the Congress at least once every four years on the status of the MRF. OACT provides technical and administrative support to the Board.

The Fund receives income from three sources: (1) normal cost payments from the Services and U.S. Treasury; (2) payment from the U.S. Treasury to amortize the unfunded liability; and (3) investment income.

During Fiscal Year (FY) 2018, the MRF received approximately \$18.4 billion in normal cost payments, an \$89.7 billion payment from the U.S. Treasury consisting of both an amortization and concurrent receipt payment, and earned approximately \$30.5 billion in investment income, net of premium/discount amortization and accrued inflation compensation. In comparison, in FY 2017 the MRF received approximately \$18.3 billion in normal cost payments, a \$88.0 billion payment from the U.S. Treasury consisting of both an amortization and concurrent receipt payment, and earned approximately \$21.2 billion in investment income, net of premium/discount amortization and concurrent receipt payment, and earned approximately \$21.2 billion in investment income, net of premium/discount amortization and accrued inflation compensation (see the Financial Performance Overview section for an explanation of the changes).

In FY 2018, the MRF paid approximately \$54.7 billion in benefits to military retirees and survivors compared to approximately \$57.7 billion in FY 2017 (because of payment timing rules FY 2017 includes 12 months of certain Fund payouts while FY 2018 includes 11 months of Fund payments).

1

#### THE FUND

#### General Benefit Information

The MRS covers members of the Army, Navy, Marine Corps, and Air Force; however, most of the provisions also apply to retirement systems for uniformed service members of the Coast Guard (administered by the Department of Homeland Security), the Public Health Service (administered by the Department of Health and Human Services), and the National Oceanic and Atmospheric Administration (administered by the Department of Commerce). This report applies only to members in plans administered by the DoD.

Generally, MRS is a funded, noncontributory defined benefit plan that includes non-disability retired pay, disability retired pay, survivor annuity programs, and Combat-Related Special Compensation (CRSC). The Service Secretaries may approve immediate non-disability retired pay at any age with credit of at least 20 years of active duty service. Reserve retirees generally must be at least 60 years old and have at least 20 qualified years of service before retired pay commences; in some cases the age can be less than 60 if the reservist performed certain types of active duty service. There is no vesting of benefits before non-disabled retirement.

There are distinct non-disability benefit formulas related to four populations within the MRS, per current statute (see Tables 1 and 2).

- 1) *Final Pay*: Military personnel who first became members of a uniformed service <u>before September 8, 1980</u>, have retired pay equal to final basic pay times a multiplier. The multiplier is equal to 2.5% times years of service. Retired pay and survivor annuity benefits are automatically adjusted annually to protect the purchasing power of initial retired pay. Final pay retirees have their benefits adjusted annually by the percentage increase in the average Consumer Price Index (CPI). This is commonly referred to as full CPI protection.
- 2) *High-3*: If the retiree first became a member of a uniformed service <u>on or after September 8, 1980</u>, the average of the highest 36 months of basic pay is used instead of final basic pay. The multiplier is also equal to 2.5% times years of service and High-3 retirees also have their benefits adjusted annually by the percentage increase in the average CPI.
- 3) Career Status Bonus (CSB)/Redux: Members who first became a member of a uniformed service on or after August 1, 1986, may choose between a High-3 and CSB/Redux retirement. Those who elect CSB/Redux receive the CSB outlined below, also have retired pay computed on a base of the average of their highest 36 months of basic pay, but are subject to a multiplier penalty if they retire with less than 30 years of service; however, at age 62, their retired pay is recomputed without the multiplier penalty. Members make their election during the fifteenth year of service and may receive the CSB of \$30,000 in either a lump sum or installments. Those who elect CSB/Redux must remain continuously on active duty until they complete 20 years of active duty service or forfeit a portion of the \$30,000 (exceptions include death and disability retirement). CSB retirees have their benefits adjusted annually by the percentage change in the CPI minus 1% (except when the change in the CPI is less than 1%). When the military member's age is 62, or when the member would have been age 62 for a survivor annuity, the benefits are restored to the amount that would have been payable had full CPI protection been in effect and had there not have been a multiplier penalty. However, after this restoration, partial indexing (CPI minus 1%) continues for future retired pay and survivor annuity payments. The National Defense Authorization Act for FY 2016 (NDAA 2016, P.L. 114-92) sunsets the CSB/Redux benefit tier by not allowing any CSB elections after December 31, 2017.
- 4) Blended Retirement System (BRS): Members who first become a member of a uniformed service after

<u>December 31, 2017</u>, will be under the new BRS which was enacted in NDAA FY 2016 and took effect January 1, 2018. Members who first entered the military before January 1, 2018 and who have served for fewer than 12 years as of December 31, 2017 have the option to "opt in" to BRS via an irrevocable election during a oneyear (calendar year 2018) open season or remain in the High-3 system. Members who have served 12 or more years as of December 31, 2017 are not permitted to opt in to BRS and will receive benefits based on their current plan. As a result of NDAA 2016, members with 12 or more but fewer than 15 years of service as of December 31, 2017 will not have the opportunity to opt in to BRS or to elect the CSB and will automatically remain in the High-3 system<sup>1</sup>. The BRS lowers the nondisabled retired pay multiplier from 2.5% per year to 2.0% and includes automatic and matching government contributions to member Thrift Savings Plan (TSP) accounts and a mandatory mid-career continuation bonus if the member agrees to serve additional time. The BRS also provides members the choice of receiving a portion (either 25% or 50%) of their retired pay entitlement from when the member is eligible to begin receiving retired pay to normal Social Security retirement age (usually 67) as a discounted lump sum instead of an annuity. For additional information, see table at the end of this section or refer to the DoD Office of Military Compensation website (http://militarypay.defense.gov/).

Retiree and annuitant pay are automatically adjusted annually by cost-of-living adjustments (COLAs) to protect the purchasing power of the initial benefit. Members first entering a uniformed service before August 1, 1986, and those entering on or after that date who do not elect CSB have their benefits adjusted by the percentage increase in the CPI. This is commonly referred to as "full CPI protection." Benefits for members who entered on or after August 1, 1986, and who elect CSB are increased by the CPI minus 1% (except when the CPI increase is less than or equal to 1%, when it is increased by the full CPI). At age 62, or when the member would have been age 62 (for a survivor annuity), the benefits are restored to the amount that would have been payable had the full COLA been in effect. This restoration is in combination with the elimination of the penalty for retiring with less than 30 years of service; however, after this restoration, partial indexing (CPI minus 1%) continues for future benefit payments.

The FY 2011 NDAA, P.L. 111-383, required that amounts of retired pay due to a retired member of the uniformed services shall be paid on the first day of each month beginning after the month in which the right to such pay accrues. This means that when the first day of the month falls on a non-business day (weekend / holiday), the pay must be paid the preceding business day. The law does not apply to survivor annuitant pay and CRSC. It will result in retirees receiving 13 payments in some fiscal years and 11 payments in others, with 12 payments occurring in most fiscal years.

#### Non-Disability Retirement from Active Service

The current retirement system allows for voluntary retirement at any age upon completion of at least 20 years of service, subject to Service Secretary's approval. The military retiree immediately receives retired pay calculated as base pay multiplied by the specified benefit formula factor and years of service. "Base pay" is equal to terminal basic pay if the retiree first became a member of a uniformed service before September 8, 1980; for all other members, "base pay" is equal to the average of the highest 36 months of basic pay. The number of years of service is rounded down to the nearest month when computing retired pay. Refer to Tables 1 and 2 on the following pages for additional details.

As of September 30, 2018, there were approximately 1.465 million non-disability retirees from active duty receiving approximately \$42.76 billion of annualized retired pay. For comparison, as of September 30, 2017,

<sup>&</sup>lt;sup>1</sup> Because of breaks in service and technical differences in the definition of qualifying years of service under BRS compared to CSB/Redux, it's not possible to precisely define this group based solely on dates of entry, but generally it will include members who joined the service after December 31, 2002 and on or before December 31, 2005.

there were approximately 1.470 million non-disability retirees from active duty receiving approximately \$45.63 billion of annualized retired pay. Due to FY 2011 NDAA retired pay provisions, there were 11 monthly payments in FY 2018 and 12 monthly payments in FY 2017.

# TABLE 1MILITARY RETIREMENT SYSTEM PROPERTIES(FOR NONDISABILITY RETIREMENT FROM ACTIVE DUTY)

			Career Status Bonus	Blended Retirement System	
Benefit System	Final Pay	High-3 (HI-3)	(CSB)/Redux	(BRS)	
Applies to Members Who Joined a	• <u>before</u> September 8, <u>1980</u>	• <u>on or after September 8,</u> <u>1980</u> and <u>before August</u> <u>1, 1986</u>	• <u>on or after August 1, 1986</u> and <u>before January 1, 2003</u> who elect to accept the CSB with	• <u>on or after January 1, 2018</u>	
Uniformed Service:		• on or after August 1.	additional 5-year service obligation	• on or after January 1, 2006 and	
		<u>1986</u> and <u>before January</u> <u>1,2003</u> who do not elect		before January 1, 2018 who elect to participate in BRS	
		to accept the CSB at the 15-year anniversary • on or after January 1,			
		2003 and before January 1, 2006			
		• <u>on or after January 1,</u> <u>2006</u> and <u>before January</u> <u>1, 2018</u> who do not elect to participate in BRS			
Retired Pay	Final basic	Highest 36 months of	Highest 36 months of basic pay	Highest 36 months of basic pay rate	
Computation Basis	pay rate	basic pay rate	rate		
Multiplier	2.5% per year of service	2.5% per year of service	2.5% per year of service less 1% for each year of service less than 30 (restored at age 62)	2.0% per year of service	
Cost-of-Living Adjustment Mechanism	Full CPI-W	Full CPI-W	Full CPI-W minus 1% (one-time catch-up at age 62)	Full CPI-W	
Additional Benefit(s)			• \$30,000 CSB payable at 15- year anniversary upon assumption of 5-year obligation to remain on continuous active duty	• Choice of receiving a portion (either 25% or 50%) of the retired pay entitlement from retirement age to normal Social Security retirement age (usually 67) as a discounted lump sum instead of an annuity	
				Automatic and matching Government contributions to TSP account	
				• Mandatory mid-career continuation bonus if member agrees to serve additional time	

Notes:

- Due to breaks in service and technical differences in the definition of qualifying years of service under different benefit systems, in some cases above it is not possible to precisely define which benefit systems cover the appropriate members based solely on dates of entry. The above table does not cover every possibility.

- For additional up-to-date information, refer to the DoD Office of Military Compensation website (http://militarypay.defense.gov/).

Years of	Final Pay/HI-3	BRS	CSB/Redux Multiplier		
Service	Multiplier	Multiplier	Before Age 62	After Age 62	
20	50.0%	40.0%	40.0%	50.0%	
21	52.5	42.0	43.5	52.5	
22	55.0	44.0	47.0	55.0	
23	57.5	46.0	50.5	57.5	
24	60.0	48.0	54.0	60.0	
25	62.5	50.0	57.5	62.5	
26	65.0	52.0	61.0	65.0	
27	67.5	54.0	64.5	67.5	
28	70.0	56.0	68.0	70.0	
29	72.5	58.0	71.5	72.5	
30	75.0	60.0	75.0	75.0	
31	77.5	62.0	77.5	77.5	
32	80.0	64.0	80.0	80.0	
33	82.5	66.0	82.5	82.5	
34	85.0	68.0	85.0	85.0	
35	87.5	70.0	87.5	87.5	
36	90.0	72.0	90.0	90.0	
37	92.5	74.0	92.5	92.5	
38	95.0	76.0	95.0	95.0	
39	97.5	78.0	97.5	97.5	
40	100.0	80.0	100.0	100.0	
41	102.5	82.0	102.5	102.5	
42	105.0	84.0	105.0	105.0	
:	:	:	:	:	

# TABLE 2MILITARY RETIREMENT SYSTEM MULTIPLIERS(FOR NONDISABILITY RETIREMENT FROM ACTIVE DUTY)

# **Disability Retirement**

A military member in an active component or on active duty for more than 30 days who is found unfit for duty is entitled to disability retired pay if the disability:

- 1) based upon accepted medical principles, is of a permanent nature and stable;
- 2) is incurred while entitled to basic pay;
- 3) is neither the result of the member's intentional misconduct nor willful neglect;
- 4) was not incurred during a period of unauthorized absence; and

5) either:

- a. the member has at least 20 years of service; or
- b. the disability is rated at least 30% under the Department of Veterans Affairs (VA) Schedule of Rating Disabilities and one of the following conditions is met:

- i. the disability was not noted at the time of the member's entrance on active duty (unless clear and unmistakable evidence demonstrates that the disability existed before the member's entrance on active duty and was not aggravated by active military service);
- ii. the disability is the proximate result of performing active duty;
- iii. the disability was incurred in the line of duty in time of war or national emergency; or
- iv. the disability was incurred in the line of duty after September 14, 1978.

Under certain conditions, members on active duty for 30 days or less or on inactive-duty training are also entitled to disability retired pay for disabilities incurred or aggravated in the line of duty.

In disability retirement, the member may elect to receive retired pay equal to either:

- 1) the accrued non-disability retirement benefit regardless of eligibility to retire; or
- 2) the computed base pay multiplied by the rated percent of disability.

Except for members with a multiplier under (1) that is greater than 75% (which will equate to different years of service depending on whether the member is under BRS), the benefit cannot be more than 75% of base pay. Only the excess of (1) over (2) is subject to federal income taxes if the member had service <u>on or before September 24</u>, <u>1975</u>. If the individual was not a member of a uniformed service on September 24, 1975, disability retired pay is tax-exempt only for those disabilities that are combat or hazardous duty-related. Base pay is equal to final basic pay if the retiree first became a member of a uniformed service <u>before September 8, 1980</u>; otherwise, base pay is equal to the average of the highest 36 months of basic pay.

Members whose disabilities may not be permanent are placed on a temporary-disability retired list and receive disability retirement pay just as if they were permanently disabled; however, the member must be physically examined every 18 months for any change in disability, with a final determination made within five years, except that for retirees placed on this list on or after January 1, 2017, the final determination must be made within three years. The temporary disability pay is calculated like the permanent disability retired pay, except the payment cannot be less than 50% of base pay.

Members who elected the CSB/Redux retirement option, but who retired for disability, are not subject to the reduced CSB/Redux retired pay multiplier and are awarded retired pay based on the disability retirement rules outlined above. However, such members continue to be subject to the reduced CPI (with age 62 restoration) as CSB recipients. Members who are under BRS and who retire for disability do not have the option of receiving a portion of retired pay as a discounted lump sum.

As of September 30, 2018, there were approximately 124,000 disability retirees receiving approximately \$1.60 billion of annualized retired pay. For comparison, as of September 30, 2017, there were approximately 119,000 disability retirees receiving approximately \$1.61 billion of annualized retired pay. Due to FY 2011 NDAA retired pay provisions, there were 11 monthly payments in FY 2018 and 12 monthly payments in FY 2017.

# Reserve Retirement

Members of the reserves may retire after 20 qualifying years of creditable service. However, reserve retired pay is not payable until age 60 unless the member performs certain types of active duty or active service specified in NDAA 2008 (P.L. 110-181), in which case the age is reduced below 60 by three months for every 90 days of such

service within a fiscal year. However, the age cannot be reduced below 50, and eligibility for subsidized retiree health benefits remains at age 60 even if the eligibility age for retired pay is reduced.

For members not under BRS, retired pay is computed as base pay times 2.5% times years of service. For members under BRS (as explained below) the 2.5% multiplier is reduced to 2.0%. If the reservist was first a member of a uniformed service before September 8, 1980, base pay is defined as the active duty basic pay in effect for the retiree's grade and years of service at the time that retired pay begins. If the reservist first became a member of the armed services on or after September 8, 1980, base pay is the average basic pay for the member's grade in the highest 36 months computed as if he/she was on active duty for the entire period preceding the age at which retired pay commences. The years of service are determined by using a point system, where 360 points convert to a year of service. Typically, one point is awarded for one day of active duty service (e.g., active duty training) or one inactive duty training (IDT) drill attendance. Reservists may perform two IDT periods in one day thereby receiving two retirement points per day. In addition, 15 points are awarded for completion of one year's membership in a reserve component. A creditable year of service is one in which the member earned at least 50 points. A member generally cannot retire with less than 20 creditable years, although points earned in noncreditable years are used in the retirement calculation. Beginning with years of service that include October 30, 2007, non-active duty points are limited in any year to no more than 130. Lesser limitations have applied in the past.

Reservists who first joined the service on or before December 31, 2017 and with fewer than 4,320 points (equating to 360 points per year multiplied by 12 years of service) as of that date are eligible to opt in to BRS. Reservists who first become a member of the uniformed service after December 31, 2017 are automatically under BRS. For reserve retirement under BRS, the discounted lump sum option covers the period from retirement age (i.e., 60 or earlier if certain qualifying service is performed) to normal Social Security retirement age (usually 67).

As of September 30, 2018, there were approximately 412,000 reserve retirees receiving approximately \$6.17 billion of annualized retired pay. For comparison, as of September 30, 2017, there were approximately 409,000 reserve retirees receiving approximately \$6.48 billion of annualized retired pay. Due to FY 2011 NDAA retired pay provisions, there were 11 monthly payments in FY 2018 and 12 monthly payments in FY 2017.

# Survivor Benefits

Legislation originating in 1953 provided optional survivor benefits, later referred to as the Retired Servicemen's Family Protection Plan (RSFPP). The plan proved to be expensive to the participants and inadequate, since the survivor annuities were not adjusted for inflation and could not exceed 50% of retired pay. RSFPP was designed to be self-supporting in the sense that, on average, the present value of the premiums equaled the present value of the survivor annuity.

On September 21, 1972, RSFPP was replaced by the Survivor Benefit Plan (SBP) for new retirees. RSFPP still covers those servicemen retired before 1972 who did not convert to the new plan or who retained RSFPP in conjunction with SBP.

Retired pay is reduced, before taxes, for the member's cost of SBP. Total SBP costs are shared by the government and the retiree, so the reductions in retired pay are only a portion of the total cost of the SBP program.

The SBP survivor annuity is 55% of the member's base amount. The base amount is elected by the member, but cannot be less than \$300 or more than the member's full gross monthly retired pay, with one exception. If the member elects CSB/Redux and is subject to a penalty for service under 30 years in the calculation of retired pay,

the maximum base amount is equal to the full retired pay without the penalty. However, the annuity for a survivor of a CSB/Redux retiree is subject to the reduced COLA.

When SBP started in 1972, survivor benefits for those 62 and older were reduced by the estimated amount of Social Security for which the survivor would be eligible based on the member's military pay. In 1985, that reduction formula was changed so all annuitants 62 and over received a reduced flat rate of 35% of the member's base amount. Beginning October 1, 2005, the reduced rate at age 62 was phased out in 5% increments. On April 1, 2008, the survivor benefit reduction at age 62 was fully eliminated and the rate of 55% of the member's elected base amount became the standard for all survivors, regardless of age.

Prior to FY 1987, the survivor annuity benefit for a surviving spouse who remarried before age 60 was suspended. In FY 1987, SBP changed to suspend benefits when the remarriage occurred at the age of 55. If the remarriage ends in divorce or death, the annuity is reinstated.

Members who die on active duty are generally assumed to have retired with full disability on the day they died and to have elected full SBP coverage for spouses, former spouses, and/or children. If it is more beneficial for the survivors to have elected child only because of Dependency and Indemnity Compensation (DIC) offsets, the family has the option to make that election instead. If the death does not occur in the line of duty, the SBP benefit is based on the member's years of service, rather than assuming a full disability retirement. Insurable interest elections may be applicable in some cases. These benefits have been improved and expanded over the history of the program.

The surviving spouse (or dependent children, if there is no surviving spouse or if the spouse subsequently dies) of a reservist who dies in the line of duty while performing IDT service is entitled to an SBP annuity. For payments prior to December 23, 2016, the annuity is based on the reservist's years of service. Effective December 23, 2016, the annuity is based on assuming the reservist retired with full disability and elected full SBP on the day of death.

SBP annuities generally are reduced by any VA survivor benefits (DIC), and all premiums relating to the reductions are returned to the survivor. The FY 2008 NDAA enacted, and subsequent legislation extended, a temporary Special Survivor Indemnity Allowance (SSIA) that pays a monthly amount (\$50 in FY 2009 grading up to \$310 in FYs 2017 and 2018) to survivors with a DIC offset. NDAA 2018 extended this allowance to a permanent benefit with annual cost-of-living adjustments.

As a result of the "Sharp Case" ruling, the SBP benefit of survivors with entitlement to both DIC and SBP who remarry after age 57 is not reduced by DIC benefits received.

As with retired pay, SBP annuities and premiums are increased annually with COLAs. These COLAs are either full or partial CPI increases, depending on the benefit formula covering the member. If a member who elected the CSB dies before the age of 62, the survivor's benefit is subject to partial COLAs and his/her annuity is increased, on what would have been the member's 62nd birthday, to the amount that would have been payable had full COLAs been in effect. Partial COLAs continue annually thereafter.

For reserve retirees, the retired pay reductions applicable under SBP take effect for survivor coverage after a reservist turns 60 (or earlier if they have certain active service) and begins to receive retired pay. The Reserve Component Survivor Benefit Plan (RCSBP) provides annuities to survivors of reservists who die before age 60 (or earlier if they have certain active service) provided they attained 20 years of qualified service and elected to participate in the program (or were within their 90-day election window after receiving a letter confirming 20 years of credible service). However, if the death occurs either on active or inactive duty as described above, the

survivor receives an annuity under SBP. The added cost of RCSBP is borne completely by reservists through deductions from future retired pay.

Beginning October 1, 2008, a "paid-up" provision eliminated the reduction in retired pay for premiums for SBP, RCSBP, and RSFPP coverage for participants age 70 or older whose retired pay has been reduced for at least 360 months.

On June 26, 2013, the Supreme Court ruled that Section 3 of the Defense of Marriage Act is unconstitutional. In complying with this decision, DoD has drafted guidance to make SBP benefits available to same-sex spouses of military members and retirees.

SBP premiums for members who elect lump sums under BRS will be equivalent to what they would have been without the lump sum, and consequently, the survivors' annuities will be equivalent to what they would have been without the lump sum. The maximum base amount will be equal to unreduced retired pay (i.e., ignoring the lump sum), premiums will be deducted only from monthly retired pay received, and SBP benefits will commence upon the retiree's death.

As of September 30, 2018, there were approximately 319,000 survivors of military members receiving approximately \$3.84 billion in annuity and/or SSIA payments. As of September 30, 2017, there were approximately 283,000 survivors of military members receiving approximately \$3.69 billion in annuity payments. (The increases (in both people and pay) from 2017 to 2018 are due to the addition of survivors receiving SSIA payments in the 2018 total who were not included in the 2017 total.)

# Temporary Early Retirement Authority (TERA)

The FY 1993 NDAA (P.L. 102-484) granted temporary authority for the military services to offer early retirements to members with more than 15 but less than 20 years of service. The retired pay was calculated in the usual way, except that there was a reduction of 1% for every year below 20 years of service. Part or all of this reduction can be restored at age 62 if the retired member works in a qualified public service job during the period from the date of retirement to the date on which the retiree would have completed 20 years of service. Unlike members who leave military service before 20 years with Voluntary Separation Incentives or Special Separation Benefits, these early retirees are generally treated like regular military retirees for the purposes of other retirement benefits. This authority originally expired on September 1, 2002.

The FY 2012 NDAA (P.L. 112-81) reinstated TERA from January 2012 through December 2018, but without the qualified public service provision. The FY 2017 NDAA further extended TERA through December 2025. These reinstatements of TERA are on a much smaller scale than the FY 1993 authority.

As of September 30, 2018, there were approximately 69,000 TERA retirees receiving approximately \$1.14 billion in annualized retired pay. For comparison, as of September 30, 2017 there were approximately 68,000 TERA retirees receiving \$1.21 billion in annualized retired pay. Due to FY 2011 NDAA retired pay provisions, there were 11 monthly payments in FY 2018 and 12 monthly payments in FY 2017.

# Cost-of-Living Increase

All non-disability retirement, disability retirement, and most survivor annuities are adjusted annually for inflation. COLAs are automatically scheduled to occur every 12 months, on December 1, to be reflected in checks issued at the beginning of January.

The "full" COLA, effective December 1, is computed by calculating the percentage increase in the average CPI from the third quarter of the prior calendar year to the third quarter of the current calendar year. The increase is based on the Urban Wage Earner and Clerical Worker Consumer Price Index (CPI-W) and is rounded to the nearest tenth of one percent. Many members receive a "partial" COLA on December 1 of their first year of retirement to reflect the fact that they were not retired for the full year. Members under the Final Pay benefit system may receive an additional one-time COLA adjustment in the first year of retirement to reflect the fact that an earlier retirement date would have been beneficial for them.

The benefits of retirees (and most survivors) are increased annually with the full COLA, with one exception for those first entering the armed services on or after August 1, 1986, who elect the \$30,000 CSB. Their benefits are increased annually with a partial COLA equal to the full COLA minus 1% (except if the full COLA is less than or equal to 1%). A one-time restoration is given to a partial COLA recipient on the first day of the month after the retiree's 62nd birthday. At this time, retired pay (or the survivor benefit, if the retiree is deceased) is increased to the amount that would have been payable had full COLAs been in effect. Annual partial COLAs continue after this restoration. Note that the FY 2016 NDAA sunsets the CSB/Redux benefit tier by not allowing any CSB elections after December 31, 2017.

# **FUND RELATIONSHIPS**

# Department of Veterans Affairs Benefits

The VA provides compensation for Service-connected and certain non-Service-connected disabilities. These VA benefits can be in place of or in combination with DoD retired pay, but through December 31, 2003, were not fully additive. Since VA benefits are exempt from federal income taxes, it is often to the advantage of a member to elect them. Through calendar year 2003, retired pay earned from the DoD for military service was offset by any payment received from VA for a VA-rated disability. Beginning with NDAA 2004 (P.L. 108-136), a series of legislation has been enacted that increasingly reduces or eliminates the offset to military retired pay due to receipt of VA disability compensation. Members with a combined VA disability rating of 50% or greater who have at least 20 years of service have their offset eliminated under the Concurrent Retirement and Disability Pay (CRDP) program. Members whose disability meets certain combat-related criteria can elect to receive payments against the offset under the CRSC program. Under CRSC, members are not subject to a phase-in schedule, are not required to have at least 20 years of service, and are not required to have at least a 50% VA disability rating. Although CRSC amounts are calculated based on retired pay lost due to offset and are paid from the MRF, CRSC is not technically considered retired pay. CRSC payments are tax exempt. A member may not participate in both the CRDP and CRSC programs simultaneously, but may change from one to the other during an annual "open season."

For members who elect lump sums under BRS and qualify for VA disability compensation: (1) if the member is <u>not eligible</u> for CRDP or CRSC, the VA will withhold disability payments until the amount withheld equals the lump sum amount, after which VA disability payments, as an offset to retired pay, may be paid; (2) if the member is eligible for CRDP, no withholding of VA disability payments is required, and the retiree may receive VA disability compensation and retired pay without offset; and (3) if eligible for CRSC, the procedures for withholding VA disability payments are more complicated and relate to the portion of the total VA entitlement considered combat-related.

VA benefits also overlap survivor benefits through the DIC program. DIC is payable to survivors of veterans who die from Service-connected causes. Although SBP annuities are generally reduced by the amount of any DIC benefit, all SBP premiums relating to the reduction in benefits are returned to the survivor. The FY 2008 NDAA enacted, and subsequent legislation extended, a temporary SSIA that pays a monthly amount (which

graded up to \$310 in FYs 2017 and 2018) to survivors with a DIC offset. Prior to NDAA 2018 the authority for the allowance ended in May 2018; NDAA 2018 made it a permanent benefit with annual COLA increases.

As a result of the "Sharp Case" ruling, the SBP benefit of survivors with entitlement to both DIC and SBP who remarry after age 57 is not reduced by DIC benefits received.

As of September 2018, there were 625,000 CRDP members and 93,000 CRSC members. These members were paid an additional monthly amount of \$1.069 billion and \$93 million, respectively. As of September 2018, there were 66,000 survivors receiving annualized SSIA benefits of \$244 million.

# **Other Federal Service**

For military retirement purposes, no credit is given for other federal service, except for TERA and where crossservice transferability is allowed. Military service is generally creditable toward the federal civilian retirement systems if military retired pay is waived. However, a deposit (equal to a percentage of post-1956 basic pay) must be made to the Civil Service Retirement and Disability Fund in order to receive credit. Military service is not generally creditable under both systems (but is for reservists and certain disability retirees). Military retirees may qualify separately for Civil Service retirement and receive concurrent pay from both systems.

#### **Retired Pay to Military Compensation**

Basic pay is the only element of military compensation upon which non-disability retired pay is based and entitlement is determined. Basic pay is the principal element of military compensation that all members receive, but it is not representative, for comparative purposes, of salary levels in the public and private sectors. Reasonable comparisons can be made to regular military compensation (RMC). RMC is the sum of (1) basic pay, (2) the housing allowance, which varies by grade, location, and dependency status, (3) the subsistence allowance, and (4) the tax advantages accruing to the housing and subsistence allowances because they are not subject to federal income tax. Basic pay represents approximately 69% of RMC for all retirement eligible members. For the 20year retiree, basic pay is approximately 67% of RMC. Consequently, a member retired with 20 years of service if entitled to 50% of basic pay, would only receive 33% of RMC. Further, such 20-year retirees (except for those who first entered service prior to September 8, 1980) receive a percentage (50%, or 40% for those under CSB/Redux or BRS) of their High 36-month average of basic pay, typically less than final basic pay. For a 30year retiree, basic pay is approximately 72% of RMC and such members if entitled to 75% of basic pay, would only receive 54% of RMC. Again, note that most members currently retiring with 30 years will actually receive a percentage (75%, or 60% for those under BRS) of their high 36-month average, rather than of their final basic pay. P.L. 109-364 allows certain members, who retire on or after January 1, 2007 with sufficient years of service (greater than 37.5 years under BRS and 30 years under the other benefit formulas), to retire with entitlements exceeding 75% of their High 36-month average of basic pay. These relationships should be considered when military retired pay is compared to compensation under other retirement systems.

# Social Security Benefits

Many military members and their families receive monthly benefits indexed to the CPI from Social Security. As full participants in the Social Security system, military personnel are generally entitled to the same benefits and are subject to the same eligibility criteria and rules as other employees. Details concerning these benefits are covered in other publications.

Beginning in 1946, Congress enacted a series of amendments to the Social Security Act that extended some benefits to military personnel and their survivors. These "gratuitous" benefits were reimbursed out of the general

fund of the U.S. Treasury. The Servicemen's and Veterans' Survivor Benefits Act brought members of the military into the contributory Social Security system effective January 1, 1957.

For the Old Age, Survivors, and Disability Insurance (OASDI) program, military members must contribute the employee portion of the OASDI payroll tax, with the Federal Government contributing the matching employer contribution. Only the basic pay of a military member constitutes wages for Social Security purposes. One feature of OASDI unique to military personnel grants a noncontributory wage credit of (i) \$300 for each quarter between 1956 and 1978 in which such personnel received military wages, and (ii) up to \$1,200 per year after 1977 (\$100 of credit for each \$300 of wages, up to a maximum credit of \$1,200). The purpose of this credit is to take into account elements of compensation, such as quarters and subsistence, not included in wages for Social Security benefit calculation purposes. Under the 1983 Social Security amendments, the cost of the additional benefits resulting from the noncontributory wage credits for past service was met by a lump sum payment from general revenues, while the cost for future service will be met by payment of combined employer-employee tax on such credits as the service occurs. Payments for these wage credits ended in 2002.

Members of the military are also required to pay the Hospital Insurance payroll tax, with the Federal Government contributing the matching employer contribution. Medicare eligibility occurs at age 65, or earlier if the employee is disabled.

# SIGNIFICANT CHANGES

# From FY 2017 to FY 2018

Changes in the MRF valuation during FY 2018 included:

- 1) FY 2018 NDAA change to permanently extend the SSIA with annual COLA increases;
- 2) New noneconomic assumptions approved by the DoD Board of Actuaries at their July 2018 meeting for use in the September 30, 2018 MRF valuation, including: (1) updated survivor valuation rates, (2) updated permanent disability retiree rates, (3) military mortality improvement factors, (4) male/female adjustment factors, and (5) updated BRS opt-in rates; and
- 3) New economic assumptions due to the Federal Accounting Standards Advisory Board (FASAB) financial reporting Statement of Federal Financial Accounting Standards 33 (SFFAS No. 33), discussed further in Note 7, "Military Retirement Benefit Liabilities."

Item (3) is classified as an assumption change in the actuarial valuation. SFFAS No. 33 requires the use of a yield curve based on marketable Treasury securities to determine the interest rates used to calculate actuarial liabilities for federal financial statements. Historical experience is the basis for expectations about future trends in marketable Treasury securities. The yield curve was provided by the Treasury Office of Economic Policy (the series of Treasury spot rates was provided by the Office of Thrift Supervision in prior years). Item (3) is prescribed and therefore the resulting economic assumptions will be different than those assumed by the DoD Board of Actuaries for funding calculations.

# For FY 2019 and Beyond

In the current fiscal climate, it is difficult to predict changes for any particular year. Over the next fiscal year, the potential benefit and assumptions changes with respect to the MRF include:

- 1) Further BRS legislative and policy refinements;
- 2) Continued review of economic assumptions pursuant to SFFAS No. 33;
- 3) Expansion of the SSIA; and

4) Concurrent Receipt/DIC enhancements.

OACT will propose updates to the actuarial assumptions underlying the valuation of the MRS to more accurately reflect emerging plan experience as changes are implemented.

#### **PERFORMANCE MEASURES**

MRF made disbursements to approximately 2.320 million retirees and annuitants in September 2018, and to 2.321 million retirees and annuitants in September 2017.

There are many ways to measure the performance of a pension plan. Table 3 depicts a few common measures, specifically 1) Percent Funded, 2) Asset-to-Annuitant Liability Ratio, and 3) Effective Fund Yield. The last twelve years are shown below and on the following page.

		Asset-to- Annuitant	
As of	Percent	Liability	Effective
Sept. 30,	Funded	Ratio	Fund Yield
2018	50.3%	82.2%	3.8%
2017	46.5	75.8	2.9
2016	44.3	71.8	2.3
2015	38.5	63.6	1.8
2014	34.9	57.9	3.2
2013	31.8	53.5	3.1
2012	29.0	49.2	2.9
2011	27.3	46.2	4.9
2010	25.6	43.2	3.2
2009	23.7	38.6	1.0
2008	22.0	35.4	6.2
2007	21.3	34.2	4.7

# TABLE 3 MILITARY RETIREMENT SYSTEM PERFORMANCE MEASURES

#### <u>NOTES</u>:

- Percent Funded computed as total assets (from Balance Sheet) to actuarial accrued liability.

- Asset-to-Annuitant Liability Ratio computed as total assets (from Balance Sheet) to present value of future benefits for the annuitant population.
- Effective Fund Yield is the approximate fund yield over the course of the associated fiscal year.
- The MRF is invested solely in intragovernmental U.S. Treasury securities, with constraints to hold securities until maturity and invest with the primary objective of meeting the cash flow needs of the Fund. Therefore, the above measures should be used with caution when compared with other retirement funds and cited in the appropriate context.

#### **PROJECTED LONG-TERM HEALTH OF THE FUND**

The projected long-term health of the MRF is adequate due to the fact that it has three different sources of funding. The first two sources are:

- 1) Annual payments from Treasury to amortize the unfunded liability and pay the normal cost of the concurrent receipt benefits; and
- 2) Monthly normal cost payments from the Services to pay for the current years' service cost.

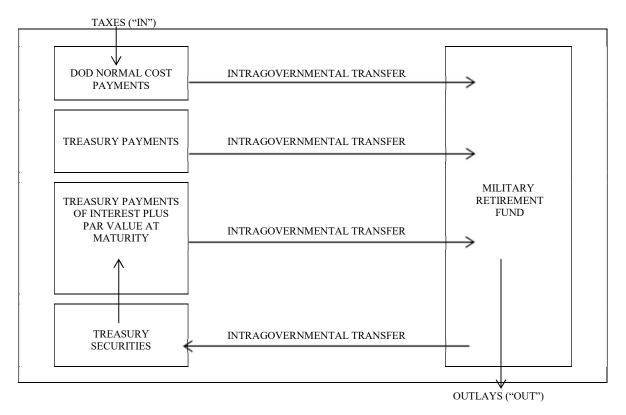
The third source of funding, earnings on investments, is projected to be an increasing contribution to the MRF due to an increasing fund balance. All three of these sources can be considered secure sources of funding, backed by the full faith and credit of the U.S. Government.

MRF investment policy mandates that securities will be held to maturity. Occasionally, however, securities in the portfolio are liquidated prior to their stated maturity date. MRF has the authority to sell all or part of a security early to meet cash flow/benefit payment requirements. Historically, MRF holds cash in overnight securities in an

amount equal to approximately 110% of the following month's benefit. During FYs 2017 and 2018, all securities were held to maturity.

# Unified Budget of the Federal Government

The MRF was created inside the Unified Budget of the Federal Government for the monies of the MRS. All three sources of fund income are intragovernmental transactions consisting of transfers from one government account to another. The only transactions in a particular year directly affecting the deficit of the Unified Budget are those passing in or out of the government, such as tax collections ("in") and beneficiary payments ("out"). The intragovernmental transfers are debits and credits within the federal budget, with no direct effect on the deficit. Just as in the pay-as-you-go method, the only transactions directly affecting the deficit in the retirement system accounting process are payments to retirees and survivors (i.e. outlays/payments). The purchase of securities by the Fund does increase the national debt, specifically the portion of the debt held by the government – the portion held by the public does not change (see Figure 1 below).



#### FIGURE 1 UNIFIED BUDGET

However, funding does have an effect on the DoD budget. With the normal cost payments (except for Concurrent Receipt) included in the DoD budget, policymakers now consider the impact on future retirement costs when they make manpower decisions, which could have a significant impact on future federal budgets. For example, if a decision were made today to double the size of the active duty and reserve forces, the DoD budget would automatically have an immediate increase in retirement obligations. Under the pay-as-you-go system, the retirement expenses would not necessarily be considered in the initial decision since they would not show up for 20 years.

The fact that MRF costs are recognized in advance provides greater benefit security over the long term. Also, when there is a retirement fund, the MRS is not as dependent on obtaining the necessary appropriation from Congress each year in order to pay benefits for that year. This can provide additional benefit security. As such, the existence of the Fund promotes a measure of "psychological security" for military members.

#### **20-Year Projection**

Table 4 (below) presents a projection of contributions to and disbursements from the MRF. It includes the dollar amounts as a percentage of payroll. The Fund is projected to remain solvent over the 20-year projection period. Further, as long as the funding sources continue making the required payments to the MRF in a timely fashion, the Fund is projected to remain solvent well beyond the 20-year projection horizon.

The following projections were made for FY 2018:

- Basic pay for FY 2018 was projected to be \$65.47 billion.
- Normal cost payments were projected to be \$25.4 billion.
- The unfunded liability amortization payment was projected to be \$82.9 billion.
- Investment income was projected to be \$40.42 billion.
- Fund disbursements for FY 2018 were projected to be \$58.9 billion.

# TABLE 4MILITARY RETIREMENT SYSTEMPROJECTED FLOW OF PLAN ASSETS(In Billions of Dollars and as a Proportion of Payroll)

Fiscal Year	Basic Payroll		al Cost nents		zation of 1 Liability		estment come		und rsements	Fund B End of	
2019	\$70.8	\$28.9	(0.408)	\$88.0	(1.244)	\$45.0	(0.635)	\$60.9	(0.861)	\$924.2	(13.061)
2020	\$69.7	\$29.1	(0.417)	\$90.9	(1.305)	\$50.1	(0.720)	\$62.7	(0.900)	\$1,031.6	(14.811)
2021	\$71.5	\$29.6	(0.413)	\$93.1	(1.302)	\$55.6	(0.778)	\$64.4	(0.901)	\$1,145.4	(16.024)
2022	\$73.3	\$30.0	(0.410)	\$96.1	(1.312)	\$61.4	(0.838)	\$66.2	(0.904)	\$1,266.6	(17.291)
2023	\$74.9	\$30.5	(0.407)	\$99.2	(1.324)	\$67.6	(0.902)	\$68.1	(0.909)	\$1,395.7	(18.628)
2024	\$76.5	\$30.9	(0.403)	\$102.4	(1.339)	\$74.2	(0.969)	\$70.3	(0.919)	\$1,532.9	(20.033)
2025	\$78.1	\$31.2	(0.400)	\$105.8	(1.354)	\$81.1	(1.039)	\$72.4	(0.927)	\$1,678.6	(21.490)
2026	\$79.8	\$31.6	(0.397)	\$109.2	(1.369)	\$88.6	(1.110)	\$74.4	(0.932)	\$1,833.7	(22.985)
2027	\$81.5	\$32.0	(0.393)	(\$9.9)	(0.122)	\$90.3	(1.109)	\$76.6	(0.940)	\$1,869.6	(22.949)
2028	\$84.1	\$32.8	(0.390)	(\$10.2)	(0.122)	\$92.1	(1.094)	\$78.9	(0.937)	\$1,905.3	(22.643)
2029	\$86.9	\$33.6	(0.387)	(\$10.6)	(0.122)	\$93.8	(1.079)	\$81.1	(0.933)	\$1,941.1	(22.326)
2030	\$89.8	\$34.5	(0.384)	(\$10.9)	(0.121)	\$95.5	(1.064)	\$83.5	(0.929)	\$1,976.7	(22.004)
2031	\$92.8	\$35.4	(0.381)	(\$11.3)	(0.121)	\$97.3	(1.048)	\$85.8	(0.924)	\$2,012.3	(21.682)
2032	\$95.9	\$36.3	(0.378)	\$5.3	(0.055)	\$99.9	(1.042)	\$88.1	(0.919)	\$2,065.7	(21.545)
2033	\$99.0	\$37.2	(0.376)	\$22.8	(0.231)	\$103.4	(1.045)	\$90.6	(0.916)	\$2,138.5	(21.609)
2034	\$102.1	\$38.2	(0.374)	\$23.6	(0.231)	\$107.0	(1.048)	\$92.9	(0.910)	\$2,214.4	(21.681)
2035	\$105.5	\$39.3	(0.372)	\$24.4	(0.231)	\$110.8	(1.050)	\$95.1	(0.902)	\$2,293.7	(21.738)
2036	\$109.1	\$40.4	(0.371)	\$25.1	(0.231)	\$114.8	(1.053)	\$97.3	(0.892)	\$2,376.8	(21.793)
2037	\$112.7	\$41.6	(0.369)	\$13.0	(0.115)	\$118.4	(1.050)	\$99.6	(0.883)	\$2,450.1	(21.736)
2038	\$116.5	\$42.9	(0.368)	\$11.7	(0.101)	\$121.9	(1.047)	\$101.9	(0.875)	\$2,524.8	(21.679)

#### Notes

- The preceding projections assume a long-term 5.00% interest rate each year.

- The projections will vary in the short-term depending on the actual economic experience.

- Note that the above projection is based on FY 2017 MRF methods and assumptions for funding purposes.

- The above Fund Disbursements do not include the effect of NDAA 2011 (retired pay date change).

#### **Expected Problems**

There are no foreseen major problems with respect to MRF that would require disclosure in the Management's Discussion and Analysis.

#### Investments

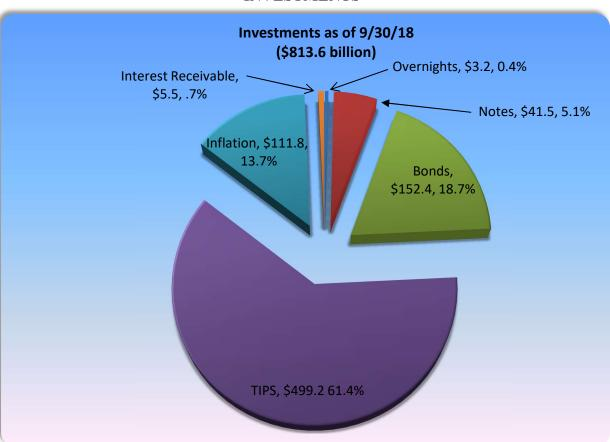


FIGURE 2 INVESTMENTS

Figure 2 depicts the value (par, net of unamortized discount/premium) of investment holdings as of September 30, 2018.

# Management Oversight

The Fund receives management oversight from the DoD Investment Board established in September 2003. The members of the Investment Board are the Director, DFAS; the Deputy CFO, OUSD(C); and a senior military member. The Investment Board meets twice each FY to consider investment objectives, policies, performance, and strategies with the goal of maximizing MRF's investment income. The Investment Board reviews MRF's law and Department of Treasury guidelines to ensure MRF complies with broad policy guidance and public law. At the September 20, 2018 meeting, the Investment Board approved the FY 2019 investments recommended by the Investment Advisory Committee (a group of military reservists whose civilian expertise is investing).

# Anticipated Changes between the Expected and Actual Investment Rate of Return

The past decade has seen increased volatility in interest rates and equity markets, increasing deficits, volatility in the markets with regard to energy prices, elevated states of international conflict, increasing sovereign debt levels, unusual central banking monetary policy, and slow economic growth. These items have been a catalyst in the ongoing discussion of implementing strong U.S. fiscal control and monetary policy among politicians. Active political management of the U.S. debt and annual deficit may create an opportunity to purchase Treasury market securities at higher rates of interest in the future. Conversely, uneasy equity markets tend to push participants

toward government securities causing downward pressure on interest rates. There has also been a movement among private sector firms to increase pension plan investments in lower risk securities, driven in part by an area of modern corporate financial theory known as financial economics. The current MRF investment strategy is to maintain a portfolio allocation of 75%-90% U.S. Treasury Inflation-Protected Securities (TIPS) to partially hedge against any future inflation.

The Fund receives investment income from a variety of U.S. Treasury-based instruments such as bills, notes, bonds and overnight investment certificates. U.S. Treasury bills are short-term securities with maturities of less than one year issued at a discount. U.S. Treasury notes are intermediate securities with maturities of one to ten years. U.S. Treasury bonds are long-term debt instruments with maturities of greater than ten years. Overnight certificates are interest-based market securities purchased from the U.S. Treasury maturing the next business day and accrue interest based on the Federal Reserve Bank of New York survey of Reserve repurchase agreement rates.

The Fund also invests in TIPS. TIPS are fixed-rate instruments designed to protect against inflation, with the principal amount indexed to the CPI by adjusting the CPI at issuance to the current CPI. As inflation increases, so does the principal amount.

#### FINANCIAL PERFORMANCE OVERVIEW

#### Financial Data

Table 5 presents significant changes in the comparative financial statement information for the MRF.

#### TABLE 5 MILITARY RETIREMENT FUND ANALYSIS OF FINANCIAL STATEMENTS

For the Years Ended September 30, 2018 and 2017

(\$ in Thousands)	<u>2018</u>	<u>2017</u>	<u>Difference</u> Increase / (Decrease)	<u>%</u> Change
BALANCE SHEETS				
Intragovernmental:				
Fund Balance with Treasury	\$24,923	\$329,029	\$(304,106)	(92%)
Investments	\$813,555,764	\$729,272,698	\$84,283,066	12%
Accounts Receivable	\$165,438	\$0	\$165,438	100%
Liabilities not covered by Budgetary Resources	\$885,992,765	\$913,611,010	(\$27,618,245)	3%
Military Retirement Benefits and other Federal Employment Benefits	\$1,621,212,929	\$1,567,943,281	\$53,269,648	3%
STATEMENT OF NET COST				
Net Cost of Operations	(\$30,870,975)	\$7,639,375	(\$38,510,350)	(504%)
STATEMENT OF BUDGETARY RESOURCES				1
Agency Outlays	(\$28,401,250)	(\$23,456,422)	(\$4,944,828)	21%

#### **BALANCE SHEETS**

#### Fund Balance with Treasury (FBWT)

Fund Balance with Treasury decreased \$304.1 million (92%), primarily due to the Military Retirement payment for October, FY 2018 being paid on September 30, 2017, as the normal payment date fell on a weekend. The estimated amount was \$4.8 billion, but only \$4.5 billion was disbursed. The remaining \$350 million was disbursed on the next business day. There was no early payment at the end of FY 2018.

#### **Investments and Related Interest**

#### **Intragovernmental Securities**

Total Intragovernmental Securities, Net Investments increased \$84.3 billion (12%) primarily due to the MRF purchase of \$93.4 billion in additional securities. The increase is due to normal growth in the MRF from U.S. Treasury and Military Services contributions. The annual investment of these funds has a cumulative effect with an expectation that invested balances will continue growing to cover future benefits.

#### Accounts Receivable (Intragovernmental)

Intragovernmental Receivables increased \$165.4 million. This amount represents the September, 2018, Marine Corps contribution which was not received by the MRF until October 2<sup>nd</sup>, 2018.

#### Liabilities Not Covered by Budgetary Resources

Total Liabilities Not Covered by Budgetary Resources decreased \$27.6 billion (3%). This change is primarily attributable to a \$53.3 billion increase from changes in the underlying benefit plan, actuarial assumptions, experience and expectations used to calculate the unfunded liability. In addition, there was an increase of \$87.2 billion in investments available to pay future benefits, thereby reducing the Total Liabilities Not Covered by Budgetary Resources. See Note 17, Military Retirement and Other Federal Employment Benefits, for additional information about these changes.

#### Military Retirement Benefits and Other Federal Employment Benefits

The Military Retirement and Other Federal Employment Benefits liability, comprised of the actuarial liability plus the liability for benefits due and payable, increased \$53.3 billion (3%). Each year the actuarial liability is expected to increase with the normal cost, decrease with benefit outlays, and increase with the interest cost, resulting in an expected increase of \$28.1 billion in FY 2018. The September 30, 2018, actuarial liability also includes changes due to revised actuarial assumptions, plan amendments, and experience. The net effect of these changes is an increase of \$20.6 billion. The remaining increase represents current retired pay due and payable as of September 30, 2018.

#### STATEMENT OF NET COST

Net Cost of Operations decreased \$38.5 billion (504%), which is primarily caused by the year to date change in actuarial liability and an increase in revenue earned. In 2018, the actuarial liability increased \$48.7 billion. In 2017, the actuarial liability increased \$77.4 billion, which impacts Net Cost by \$28.7 billion. In addition, there was a \$9.3 billion increase in interest earnings on investments.

#### STATEMENT OF BUDGETARY RESOURCES

#### **Agency Outlays**

Agency Outlays, net, decreased \$4.9 billion (21%) primarily due to a decrease of \$3.2 billion for benefits paid from FY 2017 to FY 2018 and an increase of \$1.7 billion of the total amortization contribution made by Treasury from 2017 to 2018.

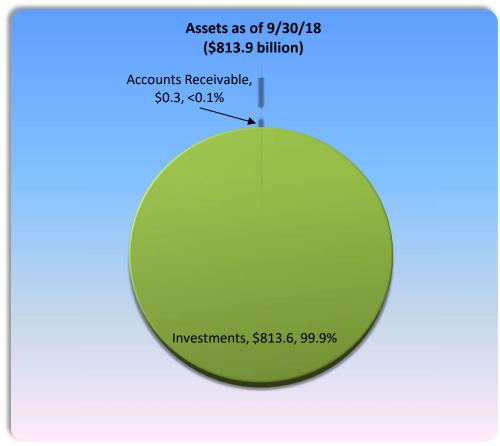


FIGURE 3 TOTAL ASSETS

Figure 3 depicts the value of significant assets as of September 30, 2018.

# Assets

Assets of \$813.9 billion shown in Figure 3 represent amounts that the MRF owns and manages. Assets increased \$84.1 billion, or 12%, from the end of FY 2017 to the end of FY 2018. This increase is primarily attributable to purchasing new investments of \$93.5 billion with funds received from the U.S. Treasury payments, Service contributions, and interest received. The net increase in investments is related to expected normal growth to cover unfunded portions of future military retirement benefits. Funds not needed to pay current benefits are invested in U.S. Treasury securities or invested in overnight securities, as necessary, to make future benefit payments.

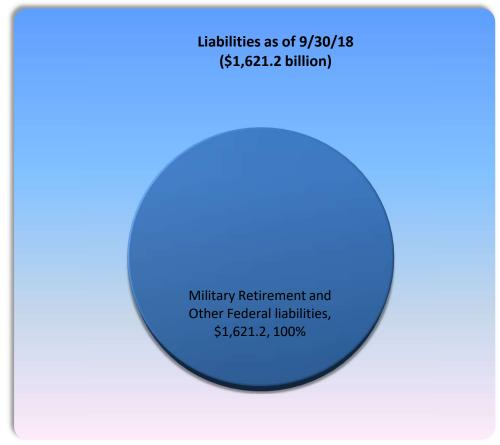


FIGURE 4 TOTAL LIABILITIES

Figure 4 depicts the value of significant liabilities as of September 30, 2018.

# Liabilities

Liabilities of \$1.6 trillion shown in Figure 4 represent liabilities related to military retirement pension benefits. The liabilities of the MRF primarily consist of actuarial liability for future benefit payments. Liabilities increased \$53.3 billion, 3% from the end of FY 2017 to the end of FY 2018. This increase is attributable to the increase in the actuarial liability.

The MRF management is confident in the Fund's ability to meet its financial obligations. Of the \$1.6 trillion in liabilities, approximately \$735.2 billion (45.3%) is covered primarily by investments in U.S. Treasury securities (Figure 5). While the liability presents a negative financial position, the majority of the unfunded portion will come from annual appropriations external to DoD ensuring benefits are paid regardless of available assets. The initial unfunded actuarial liability, \$529 billion in 1984, is being amortized over 42 years and is expected to be fully funded through U.S. Treasury contributions by FY 2026. The current investments, the interest received on the investments, and the amortization of the initial liability will provide sufficient funds to cover the financial obligations of the MRF.

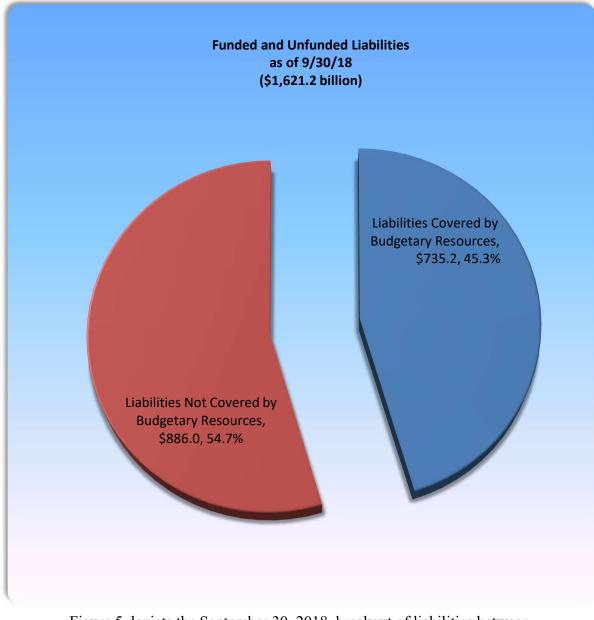


FIGURE 5 FUNDED AND UNFUNDED LIABILITIES

Figure 5 depicts the September 30, 2018, breakout of liabilities between those that are covered by budgetary resources and those that are not.

# Analysis of Systems, Controls, and Legal Compliance

Agencies are required to provide certain assurances as to the status and effectiveness of the internal controls and financial management systems that support the preparation of the financial statements. In the context of the MRF Management's Discussion and Analysis, DoD, and not MRF, represents the legislative definition of an Agency. Beginning with FY 2006, as directed in Office of Management and Budget (OMB) Circular A-123, *Management's Responsibility for Enterprise Risk Management and Internal Control*, Appendix A, *Internal Control over Financial Reporting*, the 24 CFO Act agencies (including DoD), are required to provide a separate assessment of the effectiveness of the internal controls over financial reporting as a subset of the overall Federal

Managers Financial Integrity Act (FMFIA) assurance statement. Currently, DFAS and the DoD OACT provide Statements of Assurance for systems and controls relied upon in the day to day operation of MRF. Additionally, an overarching MRF Statement of Assurance was issued for FY 2018 by the Management Control Senior Responsible Official and Chair, MRF FMC. Procedures have been established to ensure adherence to the overarching statutory requirements of OMB Bulletin 19-01, "Audit Requirements for Federal Financial Statements" (defining requirements for conducting and submitting FMFIA assessments and reports) and OMB A-123, "Management's Responsibility for Enterprise Risk Management and Internal Control" (defining management's accountability for internal control in Federal agencies).

During 2018, DFAS and OACT determined that the responsible MRF functions have effective internal controls to support effective and efficient programmatic operations and reliable financial reporting. In FY 2009, the service providers implemented corrective actions to become substantially compliant with applicable laws and regulations (FMFIA § 2). The current financial management system conforms to financial systems requirements and is substantially FMFIA compliant (FMFIA § 4).

Under the current management arrangement, DFAS and OACT are responsible for appropriately establishing and maintaining effective internal control and financial management systems meeting the objectives of the FMFIA, subject to MRF operation. They conducted a functional assessment of the effectiveness of internal control over the effectiveness and efficiency of operations and compliance with applicable laws and regulations in accordance with OMB Circular A-123. Based on the results of this evaluation, the service providers can assure that MRF can provide reasonable assurance that internal controls over the effectiveness and efficiency of operations and compliance with applicable laws and regulations for FY 2018 were operating effectively and no material weaknesses were found in the design or operation of the internal controls.

Additionally under the current management process, DFAS and OACT conducted assessments of the effectiveness of internal control over financial reporting, including safeguarding of assets and compliance with applicable laws and regulations, in accordance with the requirements of Appendix A of OMB Circular A-123. Based on the results of these evaluations, DFAS and OACT can assure that MRF can provide reasonable assurance that its internal control over financial reporting as of 3<sup>rd</sup> Quarter, FY 2018 were operating effectively and no material weaknesses were found in the design or operation of the internal control over financial reporting.

# LIMITATIONS OF THE FINANCIAL STATEMENTS

These financial statements have been prepared to report the financial position and results of operations for the MRF pursuant to the requirements of the CFO Act of 1990. While the statements have been prepared from the books and records of MRF in accordance with the generally accepted accounting principles for federal entities and formats prescribed by OMB, the statements are in addition to the financial reports used to monitor and control budgetary resources that are prepared from the same books and records. These statements should be read with the realization that they are for a component of the U.S. Government, a sovereign entity. Unfunded liabilities reported in the financial statements cannot be liquidated without the enactment of an appropriation.

**DoD Transmittal of Auditor's Opinion** 



INSPECTOR GENERAL DEPARTMENT OF DEFENSE 4800 MARK CENTER DRIVE ALEXANDRIA, VIRGINIA 22350-1500

November 6, 2018

#### MEMORANDUM FOR UNDER SECRETARY OF DEFENSE (COMPTROLLER)/ CHIEF FINANCIAL OFFICER, DOD UNDER SECRETARY OF DEFENSE FOR PERSONNEL AND READINESS DIRECTOR, DEFENSE FINANCE AND ACCOUNTING SERVICE

SUBJECT: Transmittal of the Independent Auditor's Report on the DoD Military Retirement Fund Financial Statements and Related Notes for FY 2018 and FY 2017 (Project No. D2018-000FP-0117.000, Report No. DODIG-2019-012)

We contracted with the independent public accounting firm of Kearney & Company to audit the Military Retirement Fund FY 2018 and FY 2017 Financial Statements and related notes as of September 30, 2018, and 2017, and for the years then ended, and to provide a report on internal control over financial reporting and compliance with laws and regulations. The contract required Kearney & Company to conduct the audit in accordance with generally accepted government auditing standards (GAGAS); Office of Management and Budget audit guidance; and the Government Accountability Office/President's Council on Integrity and Efficiency, "Financial Audit Manual," July 2008.<sup>1</sup> Kearney & Company's Independent Auditor's Reports are attached.

Kearney & Company's audit resulted in an unmodified opinion. Kearney & Company concluded that the Military Retirement Fund FY 2018 and FY 2017 Financial Statements and related notes as of September 30, 2018, and 2017, and for the years then ended, are presented fairly, in all material respects, in conformity with Generally Accepted Accounting Principles.

<sup>&</sup>lt;sup>1</sup> In June 2018, the Government Accountability Office issued an updated Financial Audit Manual. Kearney updated its audit procedures to be in accordance with the updates issued in the Government Accountability Office/Council of the Inspectors General on Integrity and Efficiency, "Financial Audit Manual," June 2018.

Kearney & Company's separate reports on "Internal Control Over Financial Reporting" and "Compliance With Applicable Laws, Regulations, Contracts, and Grant Agreements" did not identify any material weaknesses related to financial reporting or any instances of noncompliance with laws, regulations, contracts, or grant agreements.

In connection with the contract, we reviewed Kearney & Company's reports and related documentation and discussed the audit results with Kearney & Company representatives. Our review, as differentiated from an audit in accordance with GAGAS, was not intended to enable us to express, and we did not express, an opinion on the Military Retirement Fund FY 2018 and FY 2017 Financial Statements and related notes, conclusions about the effectiveness of internal controls, conclusions on whether the Military Retirement Fund's financial systems substantially complied with the "Federal Financial Management Improvement Act of 1996," or conclusions on whether the Military Retirement Fund complied with laws and regulations.

Kearney & Company is responsible for the attached reports, dated November 6, 2018, and the conclusions expressed in these reports. However, our review disclosed no instances where Kearney & Company did not comply, in all material respects, with GAGAS.

We appreciate the courtesies extended to the staff. Please direct questions to me at (703) 601-5945.

Low Venable

Lorin T. Venable, CPA Assistant Inspector General Financial Management and Reporting

Attachments: As stated Independent Auditor's Report



1701 Duke Street, Suite 500, Alexandria, VA 22314 PH: 703.931.5600, FX: 703.931.3655, www.kearneyco.com

#### INDEPENDENT AUDITOR'S REPORT

To:

The Under Secretary of Defense for Personnel and Readiness The Inspector General of the Department of Defense

#### **Report on the Financial Statements**

We have audited the accompanying financial statements of the Military Retirement Fund (MRF), which comprise the balance sheets as of September 30, 2018 and 2017, the related statements of net cost and changes in net position, and the combined statements of budgetary resources (hereinafter referred to as the "financial statements") for the years then ended and the related notes to the financial statements.

#### Management's Responsibility for the Financial Statements

Management is responsible for the preparation and fair presentation of these financial statements in accordance with accounting principles generally accepted in the United States of America; this includes the design, implementation, and maintenance of internal control relevant to the preparation and fair presentation of financial statements that are free from material misstatement, whether due to fraud or error.

#### Auditor's Responsibility

Our responsibility is to express an opinion on these financial statements based on our audits. We conducted our audits in accordance with auditing standards generally accepted in the United States of America; the standards applicable to financial audits contained in *Government Auditing Standards*, issued by the Comptroller General of the United States; and Office of Management and Budget (OMB) Bulletin No. 19-01, *Audit Requirements for Federal Financial Statements*. Those standards and OMB Bulletin No. 19-01 require that we plan and perform the audits to obtain reasonable assurance about whether the financial statements are free from material misstatement.

An audit involves performing procedures to obtain audit evidence about the amounts and disclosures in the financial statements. The procedures selected depend on the auditor's judgment, including the assessment of the risks of material misstatement of the financial statements, whether due to fraud or error. In making those risk assessments, the auditor considers internal control relevant to the entity's preparation and fair presentation of the financial statements in order to design audit procedures that are appropriate in the circumstances, but not for the purpose of expressing an opinion on the effectiveness of the entity's internal control. Accordingly, we express no such opinion. An audit also includes evaluating the appropriateness of accounting policies used and the reasonableness of significant accounting estimates made by management, as well as evaluating the overall presentation of the financial statements.



We believe that the audit evidence we have obtained is sufficient and appropriate to provide a basis for our audit opinion.

#### Opinion

In our opinion, the financial statements referred to above present fairly, in all material respects, the financial position of the MRF as of September 30, 2018 and 2017, and its net cost of operations, changes in net position, and budgetary resources for the years then ended, in accordance with accounting principles generally accepted in the United States of America.

#### **Other Matters**

#### Required Supplementary Information

Accounting principles generally accepted in the United States of America require that Management's Discussion and Analysis (hereinafter referred to as the "required supplementary information") be presented to supplement the financial statements. Such information, although not a part of the financial statements, is required by OMB and the Federal Accounting Standards Advisory Board (FASAB), who consider it to be an essential part of financial reporting for placing the financial statements in an appropriate operational, economic, or historical context. We have applied certain limited procedures to the required supplementary information in accordance with auditing standards generally accepted in the United States of America, which consisted of inquiries of management about the methods of preparing the information and comparing it for consistency with management's responses to our inquiries, the financial statements, and other knowledge we obtained during our audits of the financial statements. We do not express an opinion or provide any assurance on the information because the limited procedures do not provide us with sufficient evidence to express an opinion or provide any assurance.

#### Other Information

Our audits were conducted for the purpose of forming an opinion on the financial statements taken as a whole. Other information, as named in the Agency Financial Report (AFR), is presented for purposes of additional analysis and is not a required part of the financial statements. Such information has not been subjected to the auditing procedures applied in the audits of the financial statements; accordingly, we do not express an opinion or provide any assurance on it.

#### Other Reporting Required by Government Auditing Standards

In accordance with *Government Auditing Standards* and OMB Bulletin No. 19-01, we have also issued reports, dated November 6, 2018, on our consideration of the MRF's internal control over financial reporting and on our tests of the MRF's compliance with provisions of applicable laws, regulations, contracts, and grant agreements, as well as other matters for the year ended September 30, 2018. The purpose of those reports is to describe the scope of our testing of



internal control over financial reporting and compliance and the results of that testing, and not to provide an opinion on internal control over financial reporting or on compliance and other matters. Those reports are an integral part of an audit performed in accordance with *Government Auditing Standards* and OMB Bulletin No. 19-01 and should be considered in assessing the results of our audits.

Kearney " Cor my

Alexandria, Virginia November 6, 2018



1701 Duke Street, Suite 500, Alexandria, VA 22314 PH: 703.931.5600, FX: 703.931.3655, www.kearneyco.com

#### INDEPENDENT AUDITOR'S REPORT ON INTERNAL CONTROL OVER FINANCIAL REPORTING

To:

The Under Secretary of Defense for Personnel and Readiness The Inspector General of the Department of Defense

We have audited the financial statements of the Military Retirement Fund (MRF) as of and for the year ended September 30, 2018, and we have issued our report thereon dated November 6, 2018. We conducted our audit in accordance with auditing standards generally accepted in the United States of America; the standards applicable to financial audits contained in *Government Auditing Standards*, issued by the Comptroller General of the United States; and Office of Management and Budget (OMB) Bulletin No. 19-01, *Audit Requirements for Federal Financial Statements*.

#### **Internal Control over Financial Reporting**

In planning and performing our audit of the financial statements, we considered the MRF's internal control over financial reporting (internal control) to determine the audit procedures that are appropriate in the circumstances for the purpose of expressing an opinion on the financial statements, but not for the purpose of expressing an opinion on the effectiveness of the MRF's internal control. Accordingly, we do not express an opinion on the effectiveness of the MRF's internal control. We limited our internal control testing to those controls necessary to achieve the objectives described in OMB Bulletin No. 19-01. We did not test all internal controls relevant to operating objectives as broadly defined by the Federal Managers' Financial Integrity Act of 1982 (FMFIA), such as those controls relevant to ensuring efficient operations.

A deficiency in internal control exists when the design or operation of a control does not allow management or employees, in the normal course of performing their assigned functions, to prevent or detect and correct misstatements on a timely basis. A material weakness is a deficiency, or combination of deficiencies, in internal control, such that there is a reasonable possibility that a material misstatement of the entity's financial statements will not be prevented or detected and corrected on a timely basis. A significant deficiency is a deficiency, or combination of deficiencies, in internal control that is less severe than a material weakness yet important enough to merit attention by those charged with governance.

Our consideration of internal control was for the limited purpose described in the first paragraph of this section and was not designed to identify all deficiencies in internal control that might be material weaknesses or significant deficiencies; therefore, material weaknesses or significant deficiencies may exist that were not identified. Given these limitations, during our audit, we did not identify any deficiencies in internal control that we consider to be material weaknesses. However, material weaknesses may exist that have not been identified.

We noted certain additional matters involving internal control over financial reporting that we will report to the MRF's management in a separate letter.



#### Purpose of this Report

The purpose of this report is solely to describe the scope of our testing of internal control and compliance and the results of that testing, and not to provide an opinion on the effectiveness of the MRF's internal control or compliance. This report is an integral part of an audits performed in accordance with *Government Auditing Standards* and OMB Bulletin No. 19-01 in considering the entity's internal control and compliance. Accordingly, this communication is not suitable for any other purpose.

Rearry " Cor my

Alexandria, Virginia November 6, 2018



1701 Duke Street, Suite 500, Alexandria, VA 22314 PH: 703.931.5600, FX: 703.931.3655, www.kearneyco.com

#### INDEPENDENT AUDITOR'S REPORT ON COMPLIANCE WITH LAWS, REGULATIONS, CONTRACTS, AND GRANT AGREEMENTS

To:

The Under Secretary of Defense for Personnel and Readiness The Inspector General of the Department of Defense

We have audited the financial statements of the Military Retirement Fund (MRF) as of and for the year ended September 30, 2018, and we have issued our report thereon dated November 6, 2018. We conducted our audit in accordance with auditing standards generally accepted in the United States of America; the standards applicable to financial audits contained in *Government Auditing Standards*, issued by the Comptroller General of the United States; and Office of Management and Budget (OMB) Bulletin No. 19-01, *Audit Requirements for Federal Financial Statements*.

#### **Compliance and Other Matters**

As part of obtaining reasonable assurance about whether the MRF's financial statements are free from material misstatement, we performed tests of its compliance with provisions of applicable laws, regulations, contracts, and grant agreements, non-compliance which could have a direct and material effect on the financial statements, and provisions referred to in Section 803(a) of the Federal Financial Management Improvement Act of 1996 (FFMIA). We limited our tests of compliance to these provisions and did not test compliance with all laws, regulations, contracts, and grant agreements applicable to the MRF. Providing an opinion on compliance with those provisions was not an objective of our audit; accordingly, we do not express such an opinion. The results of our tests, exclusive of those referred to in the FFMIA, disclosed no instances of non-compliance or other matters that are required to be reported under *Government Auditing Standards* and OMB Bulletin No. 19-01.

The results of our tests of compliance with FFMIA disclosed no instances in which the MRF's financial management systems did not comply substantially with the Federal financial management system's requirements, applicable Federal accounting standards, or application of the United States Standard General Ledger at the transaction level.



#### **Purpose of this Report**

The purpose of this report is solely to describe the scope of our testing of compliance and the results of that testing, and not to provide an opinion on the effectiveness of the entity's compliance. This report is an integral part of an audit performed in accordance with *Government Auditing Standards* and OMB Bulletin No. 19-01 in considering the entity's compliance. Accordingly, this communication is not suitable for any other purpose.

Rearry + Cor my

Alexandria, Virginia November 6, 2018

FY 2018 Military Retirement Fund Principal Financial Statements

#### Department of Defense Military Retirement Fund Balance Sheets As of September 30, 2018 and 2017

(\$ in Thousands)	2018	2017
ASSETS (Note 2)		
Intragovernmental:		
Fund Balance with Treasury (Note 3)	\$ 24,923	\$ 329,029
Investments (Note 4)	813,555,764	729,272,698
Accounts Receivable (Note 5)	165,438	0
Total Intragovernmental Assets	\$ 813,746,125	\$ 729,601,727
Accounts Receivable, Net (Note 5)	\$ 129,071	\$ 132,592
TOTAL ASSETS	\$ 813,875,196	\$ 729,734,319
LIABILITIES (Note 6) Intragovernmental:		
Other Liabilities (Note 8)	\$ 3,618	\$ 3,377
Total Intragovernmental Liabilities	\$ 3,618	\$ 3,377
Military Retirement and Other Federal Employment Benefits (Note 7)	1,621,212,929	1,567,943,281
Other Liabilities (Note 8)	\$ 274	\$ 261
TOTAL LIABILITIES	\$ 1,621,216,821	1,567,946,919
Commitments and Contingencies (Note 9)		
NET POSITION		
Cumulative Results of Operations - Other Funds	\$ (807,341,625)	\$ (838,212,600)
TOTAL NET POSITION	\$ (807,341,625)	 (838,212,600)
TOTAL LIABILITIES AND NET POSITION	\$ 813,875,196	\$ 729,734,319

#### Department of Defense Military Retirement Fund Statements of Net Cost For the years ended September 30, 2018 and 2017

(\$ in Thousands)	_	2018	_	2017
Gross Program Costs (Note 10)				
Military Retirement Benefits				
Actuarial Non Assumption Costs	\$	46,639,162	\$	24,486,327
Other Program Costs		59,040,353		57,693,599
Total Gross Costs	\$	105,679,515	\$	82,179,926
Less: Earned Revenue		(138,620,148)		(127,451,033)
Net Cost before Losses/(Gains) from Actuarial Assumption Changes for Military Retirement Benefits	\$_	(32,940,633)	\$_	(45,271,107)
Losses/(Gains) from Actuarial Assumption Changes for Military Retirement Benefits (Note 7)	\$_	2,069,658	\$_	52,910,482
Net Cost of Operations	\$_	(30,870,975)	\$_	7,639,375

#### Department of Defense Military Retirement Fund Statements of Changes in Net Position For the years ended September 30, 2018 and 2017

(\$ in Thousands) CUMULATIVE RESULTS OF OPERATIONS		2018		2017
Beginning Balances	\$	(838,212,600)	\$	(830,573,225)
Net Cost of Operations (+/-)	•	(30,870,975)		7,639,375
Net Change		30,870,975		(7,639,375)
Cumulative Results of Operations		(807,341,625)		(838,212,600)
	¢.		¢	
Net Position	\$	(807,341,625)	\$	(838,212,600)

#### Department of Defense Military Retirement Fund Statements of Budgetary Resources For the years ended September 30, 2018 and 2017

(\$ in Thousands)	 2018	-	2017
BUDGETARY RESOURCES			
Appropriations (discretionary and mandatory)	\$ 59,036,578	\$_	57,696,229
Total Budgetary Resources	\$ 59,036,578	\$ _	57,696,229
STATUS OF BUDGETARY RESOURCES			
New obligations and upward adjustments (total)	\$ 59,036,578	\$	57,696,229
Total Budgetary Resources	\$ 59,036,578	\$	57,696,229
Outlays, Net:			
Outlays, net (total) (discretionary and mandatory)	\$ 54,475,750	\$	57,735,578
Distributed offsetting receipts (-)	\$ (82,877,000)	\$	(81,192,000)
Agency Outlays, net (discretionary and mandatory)	\$ (28,401,250)	\$_	(23,456,422)

# FY 2018 Military Retirement Fund Footnotes to the Principal Financial Statements

# Note 1. Significant Accounting Policies

## 1.A. Basis of Presentation

These financial statements have been prepared to report the financial position and results of operations for MRF, as required by the Chief Financial Officers Act of 1990, expanded by the Government Management Reform Act of 1994, and other appropriate legislation. The financial statements have been prepared from the books and records of the MRF in accordance with, and to the extent possible, U.S. generally accepted accounting principles (U.S. GAAP) promulgated by the Federal Accounting Standards Advisory Board; the OMB Circular No. A-136, "Financial Reporting Requirements"; and the DoD FMR. The accompanying financial statements account for all resources for which the MRF is responsible unless otherwise noted.

Accounting standards require all reporting entities to disclose that accounting standards allow certain presentations and disclosures to be modified, if needed, to prevent the disclosure of classified information.

## **1.B.** Mission of the Reporting Entity

The mission of MRF is to accumulate funds to finance, on an actuarially sound basis, the liabilities of DoD military retirement and survivor benefit programs. The MRF is a program for the payment of pensions to retired military personnel, annuities to eligible survivors, and special compensation for certain disabled retirees.

# 1.C. Use of Estimates

The MRF's management makes assumptions and reasonable estimates in the preparations of financial statements based on current conditions which may affect the reported amounts. Actual results could differ materially from the estimated amounts. Significant estimates include actuarial liabilities for military retirement.

# **1.D.** Appropriations and Funds

P.L. 98-94, the NDAA of 1984, authorized MRF and provided a permanent, indefinite appropriation. Permanent authority becomes available based upon standing provisions of law without any further legislative action by the Congress after transmittal of the budget for each year.

The MRF is a nonrevolving trust fund. Trust funds contain receipts and expenditures of funds held in trust by the government for use in carrying out specific purposes or programs in accordance with the terms of the donor, trust agreement, or statute.

# **1.E. Basis of Accounting**

The MRF's financial management systems meet all full accrual accounting requirements. The MRF's accounting systems record transactions based on the U.S. Standard General Ledger. Financial and nonfinancial feeder systems and processes are updated from legacy systems to collect and report financial information as required by U.S. GAAP.

The financial statements and supporting trial balances are compiled from the underlying financial data and trial balances. The underlying data for the MRF is largely derived from budgetary transactions (obligations, disbursements, and collections) and proprietary transactions (assets and liabilities) and accruals made for major items such as pension liabilities.

# 1.F. Revenues and Other Financing Sources

Using methods and assumptions approved by the DoD Board of Actuaries, the DoD OACT determines the amount of the contributions made to MRF. The Military Services make a monthly contribution, which is a percentage of basic pay, to cover accruing costs for currently active military members. The MRF also receives a U. S. Treasury warrant at the beginning of each FY (1) to amortize unfunded liability and (2) to cover accruing costs for concurrent receipts (certain beneficiaries with combat-related injuries who are receiving payments from the VA. In addition, interest is earned on investments. Funds from the contributions that exceed the amounts required to pay current year expenses are invested in long-term securities. These investments and their associated interest revenues will be used to cover future liabilities of MRF.

# **1.G. Recognition of Expenses**

For financial reporting purposes, DoD policy requires the recognition of benefit expenses in the period incurred. Estimates are used in the computation of actuarial liabilities. The current financial management systems for MRF collect and record on full accrual accounting basis for liabilities and expenses of the fund.

# 1.H. Accounting for Intragovernmental Activities

The Treasury Financial Manual Part 2-Chapter 4700, "Agency Reporting Requirements for the Financial Report of the United States Government," provides guidance for reporting and reconciling intragovernmental balances. The MRF is able to reconcile balances pertaining to investments in federal securities.

The DoD's proportionate share of public debt and related expenses of the Federal Government is not included. The Federal Government does not apportion debt and its related costs to federal agencies. The DoD's financial statements do not report any public debt, interest, or source of public financing, whether from issuance of debt or tax revenues.

# 1.I. Funds with the U.S. Treasury

The MRF's monetary resources of collections and disbursements are maintained in U.S. Treasury accounts. The disbursing offices of DFAS process MRF's cash collections, disbursements, and adjustments worldwide. Each disbursing station prepares monthly reports that provide information to the U.S. Treasury on checks issued, electronic fund transfers, interagency transfers, and deposits.

In addition, DFAS submits reports to the U.S. Treasury, by appropriation, on interagency transfers, collections received, and disbursements issued. The U.S. Treasury records these transactions to the applicable Fund Balance with Treasury (FBWT) account. On a monthly basis, the MRF FBWT is reviewed and adjusted, as required, to agree with the U.S. Treasury accounts.

The U.S. Treasury allows MRF to be fully invested; therefore FBWT may be zero at various times during the fiscal year. Controls are in place to prevent abnormal balances at the U.S. Treasury.

# 1.J. Accounts Receivable

Accounts receivable from other federal entities or from the public include accounts receivable, claims receivable, and refunds receivable. Allowances for uncollectible accounts due from the public are based upon factors such as: aging of accounts receivable, debtor's ability to pay, and payment history during the previous three years. The DoD does not recognize an allowance for estimated uncollectible amounts from other federal agencies as receivables from other federal agencies are considered to be inherently collectible. Claims for accounts receivable from other federal agencies are resolved between the agencies in accordance with the Intragovernmental Business Rules published in the Treasury Financial Manual.

## 1.K. Investments in U.S. Treasury Securities

The MRF reports investments in U.S. Treasury securities at cost, net of amortized premiums or discounts (book value). Premiums or discounts are amortized over the term of the investment using the effective interest rate method. The MRF's intent is to hold investments to maturity unless they are needed to finance claims or otherwise sustain operations. Consequently, there is no provision for unrealized gains or losses on these securities.

The MRF invests in nonmarketable market-based U.S. Treasury securities, issued to federal agencies by the U. S. Treasury's Bureau of Fiscal Service. These securities are not traded on any financial exchange but are priced consistently with publicly traded U.S. Treasury securities. The MRF receives interest semiannually from the U.S. Treasury on the value of these securities.

### 1.L. Contingencies and Other Liabilities

The SFFAS No. 5, "Accounting for Liabilities of the Federal Government", as amended by SFFAS No. 12, "Recognition of Contingent Liabilities Arising from Litigation", defines a contingency as an existing condition, situation, or set of circumstances that involves an uncertainty as to possible gain or loss. The uncertainty will be resolved when one or more future events occur or fail to occur. The MRF recognizes contingent liabilities when past events or exchange transactions occur, a future loss is probable, and the loss amount can be reasonably estimated.

Financial statement reporting is limited to disclosure when conditions for liability recognition do not exist but there is at least a reasonable possibility of incurring a loss or additional losses. The MRF reports death payment contingencies that result from DoD's responsibility to cover retiree benefits not paid by the VA during the month of death.

### 1.M. Net Position

Net position consists of cumulative results of operations. Cumulative results of operations represent the net of expenses, losses, and financing sources (including appropriations, revenue, and gains) since inception.

### 1.N. Military Retirement and Other Federal Employment Benefits

The Department applies SFFAS No. 33, "Pensions, Other Retirement Benefits, and Other Postemployment Benefits: Reporting the Gains and Losses from Changes in Assumptions and Selecting Discount Rates and Valuation Dates," in selecting the discount rate and valuation date used in estimating actuarial liabilities. In addition, gains and losses from changes in long-term assumptions used to estimate the actuarial liability are presented separately on the Statement of Net Cost. Refer to Note 7, Military Retirement and Other Federal Employment Benefits and Note 10, General Disclosures Related to the Statement of Net Cost, for additional information.

### 1.O. Reclassifications

Certain amounts in the prior year's SBR have been reclassified to conform to the current year's presentation. These reclassifications had no effect on the previously reported SBR.

Note 2. Nonentity Assets									
As of September 30		2017							
(Amounts in thousands)									
Accounts Receivable	\$	3,618	\$	3,377					
Total Nonentity Assets		3,618		3,377					
Total Entity Assets		813,871,578		729,730,942					
Total Assets	\$	813,875,196	\$	729,734,319					

## Information Related to Nonentity Assets

Nonentity assets are assets for which the MRF maintains stewardship accountability and responsibility to report but are not available for MRF's operations.

Nonfederal Assets, Accounts Receivable, represent the amount of interest, penalties, and administrative charges to be collected by MRF on behalf of the U.S. Treasury. Once collected, this amount is transferred to the appropriate U.S. Treasury receipt account. This amount is offset by a corresponding custodial liability for MRF reported in Note 8, Other Liabilities.

Note 3. Fund Balance with Treasury									
Status of Fund Balance with Treasury									
As of September 30		2018		2017					
(Amounts in thousands) Unobligated Balance Unavailable Obligated Balance not yet Disbursed	\$	730,405,583 4,814,855	\$ \$	654,078,505 254,027					
NonFBWT Budgetary Accounts	\$	(735,195,515)		(654,003,503)					
Total	\$	24,923	\$	329,029					

# Information Related to Status of Fund Balance with Treasury

The Status of FBWT reflects the budgetary resources to support FBWT and is a reconciliation between budgetary and proprietary accounts. It primarily consists of unobligated and obligated balances. The balances reflect the budgetary authority remaining for disbursement against current or future obligations.

Unobligated Balance is classified as available or unavailable and represents the cumulative amount of budgetary authority not set aside to cover future obligations. The unavailable balance, consisting primarily of funds temporarily precluded from obligation by law, is invested in U.S. Treasury securities. The unobligated balance

for the MRF is restricted for use by the public law establishing the fund and becomes available without further congressional action.

Obligated Balance not yet Disbursed represents the amount of earned and accrued pension and annuity payments. The MRF balance represents benefits payable on September 30, 2018.

The MRF NonFBWT Budgetary Accounts balance represents investments in U.S. Treasury securities that are reflected in the MRF's budgetary resources, but are not part of the FBWT.

Note 4. Investments											
	Amounts for 2018 Balance Sheet Reporting										
	Cost		Amortization Method		Amortized (Premium) / Discount	F	Interest Receivable		vestments, Net	Market Value Disclosure	
(Amounts in thousands)											
Intragovernmental Securities											
Nonmarketable, Market-Based											
Military Retirement Fund	\$	842,584,171	Effective Interest	\$	(34,499,731)		5,471,324	\$	813,555,764	\$	831,172,649
Total Nonmarketable, Market-Based		842,584,171			(34,499,731)		5,471,324		813,555,764		831,172,649
Total	\$	842,584,171	Ar	\$	(34,499,731)	ance	5,471,324 Sheet Report		813,555,764	\$	831,172,649
		Cost	Amortization Method		Amortized (Premium) / Discount		Interest Receivable	Investments, Net		nts, Net Market Valu Disclosure	
(Amounts in thousands) Intragovernmental Securities											
Nonmarketable, Market-Based											
Military Retirement Fund	\$	755,224,409	Effective Interest	\$	(31,092,940)	\$	5,141,229	\$	729,272,698	\$	779,882,170
Total Nonmarketable, Market-Based		755,224,409			(31,092,940)		5,141,229		729,272,698		779,882,170
Total	\$	755,224,409		\$	(31,092,940)	\$	5,141,229	\$	729,272,698	\$	779,882,170

### Information Regarding Investments and Related Interest

The MRF purchases and redeems nonmarketable market-based U.S. Treasury securities that fluctuate in tandem with the current selling price of the equivalent marketable security on the open market. The MRF purchases securities with the intent to hold until maturity; therefore, balances are not adjusted to market value.

The cash generated from investments is deposited in the U.S. Treasury, which uses the cash for general government purposes. The U.S. Treasury securities are issued to the MRF as evidence of its receipts and are an

asset to the MRF and a liability to the U.S. Treasury. Since MRF and the U.S. Treasury are both parts of the Federal Government, these assets and liabilities offset each other from the standpoint of the Federal Government as a whole. For this reason, they do not represent an asset or a liability in the U.S. Government wide financial statements.

The U.S. Treasury securities provide MRF with authority access funds to make future benefit payments or other expenditures. When MRF requires redemption of these securities to make expenditures, the Federal Government will meet the requirement by using accumulated cash balances, raising taxes or other receipts, borrowing from the public or repaying less debt, or curtailing other expenditures. The Federal Government uses the same method to finance all other expenditures.

At the semiannual meetings, the DoD Investment Board approves the strategy for the type of securities purchased by MRF. These securities can include U.S. Treasury bills, notes, bonds, inflation-protected securities, and overnight certificates. The U.S. Treasury bills are short-term securities with maturities of one year or less and are purchased at a discount. The U.S. Treasury notes have maturities of at least one year, but not more than ten years, and are purchased at either a discount or premium. The U.S. Treasury bonds are long-term securities with maturities of ten years or more and are purchased at either a discount or premium. TIPS provide protection against inflation and are purchased at either a discount or premium. The TIPS principal increases with inflation and decreases with deflation, as measured by the CPI. When TIPS mature, the U.S. Treasury pays the adjusted principal or original principal, whichever is greater. The TIPS amount includes inflation compensation as well as the par value of the securities. Overnight securities are short-term securities, purchased at face value, that mature the next business day and earn interest at the daily Federal Reserve repurchase agreement rate.

The cost of the U.S. Treasury Securities is displayed in the following table.

	FY 2018 COST (\$ in billions)	FY 2017 COST (\$ in billions)
Notes	41.9	41.9
Bonds	157.0	139.1
TIPS	640.5	564.4
Overnight	<u>3.2</u>	<u>9.8</u>
Securities		
Total Cost	<u>\$842.6</u>	<u>\$755.2</u>

Note 5. Accounts Receivable										
As of September 30		2018								
		Gross Amount Due	ŀ	Allowance For Estimated Uncollectibles	Τ	Accounts Receivable, Net				
(Amounts in thousands)										
Intragovernmental Receivables	\$	165,438		N/A	\$	165,438				
Nonfederal Receivables (From the Public)	\$	151,838	\$	(22,767)	\$	129,071				
Total Accounts Receivable	\$	317,276	\$	(22,767)	\$	294,509				
As of September 30				2017						
		Gross Amount Due		Allowance For Estimated Uncollectibles	Γ	Accounts Receivable, Net				
(Amounts in thousands) Nonfederal Receivables (From										
the Public)	\$	155,642	\$	(23,050)	\$	132,592				
Total Accounts Receivable	\$	155,642	\$	(23,050)	\$	132,592				

# Information Related to Accounts Receivable

Accounts receivable represent the MRF's claim for payment from military retirees or their survivors for erroneous amounts previously paid. Allowances for uncollectible accounts due from the public are based upon factors such as: aging of accounts receivable, debtor's ability to pay, and payment history during the previous three years. The MRF only recognizes an allowance for uncollectible amounts from the public. Claims with other federal agencies are resolved in accordance with the Intragovernmental Business Rules.

Intragovernmental Accounts Receivable is comprised of the Marine Corps September, 2018 contribution not received by the MRF until October 2<sup>nd</sup>, 2018. The policy of the MRF is to not recognize an allowance for uncollectable accounts with other federal agencies.

### Note 6. Liabilities Not Covered by Budgetary Resources

As of September 30	2018	2017
(Amounts in thousands)		
Military Retirement and Other Federal Employment Benefits Other Liabilities	\$ 885,992,491 274	\$ 913,610,749 261
Total Liabilities Not Covered by Budgetary Resources	885,992,765	913,611,010
Total Liabilities Covered by Budgetary Resources	\$ 735,224,056	\$ 654,335,909
Total Liabilities	\$ 1,621,216,821	\$ 1,567,946,919

#### Information Related to Liabilities Not Covered by Budgetary Resources

The MRF Liabilities Not Covered by Budgetary Resources amount represents actuarial liabilities for pension benefits for which assets are not yet available. Refer to Note 7, Military Retirement and Other Federal Employment Benefits, for additional details and disclosures.

Nonfederal Other Liabilities represent contingent liabilities payable by DoD for estimated death payments. These liabilities cover the retiree benefits not paid by the VA during the month of death. This amount is also reported on Note 8, Other Liabilities.

ł

Note 7. Military Reti	rement	and Other Federal	Em	ployment Benefits		
As of September 30			_	2018	_	
		Liabilities	(	(Less: Assets Available to Pay Benefits)		Unfunded Liabilities
(Amounts in thousands) Pension and Health Benefits Military Retirement						
Military Retirement Pensions	\$	1,616,398,074	\$	(730,405,583)	\$	885,992,491
Total Pension and Health Benefits	\$	1,616,398,074		(730,405,583)	\$	885,992,491
Other Benefits Other		4,814,855	\$	(4,814,855)	\$	0
Total Other Benefits Total Military Retirement and Other Federal	\$	4,814,855	\$	(4,814,855)	\$	0
Employment Benefits:	\$	1,621,212,929	\$	(735,220,438)	\$	885,992,491
As of September 30				2017		
		Liabilities	(	Less: Assets Available to Pay Benefits)		Unfunded Liabilities
(Amounts in thousands) Pension and Health Benefits Military Retirement Pensions	\$	1,567,689,254	\$	(654,078,505)	\$	913,610,749
Total Pension and Health Benefits	\$	1,567,689,254	\$	(654,078,505)	\$	913,610,749
Other Benefits						
Other		254,027		(254,027)		0
Total Other Benefits	\$	254,027	\$	(254,027)	\$	0
Total Military Retirement and Other Federal Employment Benefits:	\$	1,567,943,281	\$	(654,332,532)	\$	913,610,749

			<u> </u>	
As of September 30		2018		2017
		Military Retirement Pensions		Military Retirement Pensions
(Amounts in thousands)				
Beginning Actuarial Liability	\$	1,567,689,254		1,490,292,446
Expenses:				
Normal Cost		29,673,454		27,427,967
Interest Cost		57,466,112		57,530,882
Plan Amendments		8,932,039		(858,061)
Experience Losses (Gains)		9,609,951		(1,610,789)
Other factors		(1)		(1)
Subtotal: Expenses before Losses (Gains) from Actuarial Assumption Changes Actuarial losses/ (gains)/ due to:		105,681,555		82,489,998
Changes in trend assumptions		0		0
Changes in assumptions other than trend		2,069,658		52,910,482
Subtotal: Losses (Gains) from Actuarial Assumption Changes		2,069,658		52,910,482
Total Expenses	\$	107,751,213	\$	135,400,480
Less Benefit Outlays	<b>•</b>	59,042,393	*	58,003,672
Total Changes in Actuarial Liability	\$	48.708.820	\$	77,396,808
Ending Actuarial Liability	\$	1,616,398,074	\$	1,567,689,254

Each year the actuarial liability is expected to increase with the normal cost, decrease with benefit outlays, and increase with the interest cost, resulting in an expected increase of \$28.1 billion in the actuarial liability in FY 2018.

The September 30, 2018, actuarial liability includes changes due to revised actuarial assumptions, plan amendments, and experience. The revised assumptions include lower long-term economic assumptions under SFFAS No. 33 (3.5% discount rate compared to 3.7% last year, 1.5% COLA compared to 1.7% from last year, and 2.0% across-the-board salary increases compared to 2.1% from last year), as well as revised non-economic assumptions. The net effect of these revised assumptions is an increase in the September 30, 2018, actuarial liability of \$2.1 billion. The plan amendment loss of \$8.9 billion is due to the NDAA 2018 permanent extension, with indexation, of the Special Survivor Indemnity Allowance. The experience loss of \$9.6 billion reflects economic experience being different from that assumed, as well as the new population on which the September 30, 2018, actuarial liability is based.

# Information Related to Military Retirement Benefit Liabilities

The MRF accumulates funds used to pay pensions to retired military personnel and annuities to their survivors. The MRS is a single-employer, defined benefit plan.

The schedules above reflect two distinct types of liabilities related to Military Retirement and Other Federal Employment Benefits. The line entitled "Military Retirement Pensions" represents the actuarial liability for future pension benefits not yet paid, i.e., the present value of future benefits less the present value of future normal costs.

The line entitled "Other" represents retirement benefits due and payable on the first day of the next reporting period.

This schedule also computes "unfunded liabilities", i.e. liabilities not covered by budgetary resources. The assets presented in this schedule differ from those reported on the balance sheet. The balance sheet assets consist primarily of investments, the value of which is based on the fully amortized cost or "book value" of the securities (see Note 4, Investments and Related Interest). The value of assets available to pay benefits presented in the above schedule is based on available budgetary funding. The difference between investments and assets available to pay benefits is the premium on U.S. Treasury Securities. At the time of purchase, budgetary funding is reduced by the premium on U.S. securities because the premium on securities is no longer a budgetary resource.

Effective FY 2010, the MRF implemented requirements of SFFAS No. 33, which directs that the long-term discount rate, underlying inflation (COLA) rate, and other economic assumptions be consistent with one another. A change in the discount rate may cause other assumptions to change as well. For the September 30, 2018, financial statement valuation, the application of SFFAS No. 33 required the DoD OACT to set the long-term inflation (COLA) and salary increase assumptions to be consistent with the underlying Treasury spot rates used in the valuation.

The MRF actuarial liability is adjusted at the end of each fiscal year. The 4<sup>th</sup> Quarter, FY 2018 balance represents the September 30, 2018 amount that will be effective through 3<sup>rd</sup> quarter, FY 2019.

# Actuarial Cost Method

As prescribed by law, the MRF is funded using the Aggregate Entry-Age Normal (AEAN) method. Per SFFAS No. 5, AEAN is also used to compute the actuarial liabilities reported herein. AEAN is a method whereby the costs of future retirement and survivor benefits for a new-entrant cohort are spread over the projected salaries of that group.

# Revenues

The MRF receives revenues from three sources: (1) interest earnings on MRF assets, (2) monthly contributions from the Military Services, and (3) an annual contribution from the U.S. Treasury. The contribution from the U.S. Treasury is paid into the MRF at the beginning of each FY and represents the amortizations of (1) the unfunded liability for service performed before October 1, 1984, and (2) subsequent actuarial gains and losses. Starting October 1, 2004, P.L. 108-136 requires a Treasury contribution for the normal cost amount for the concurrent receipt provisions under Sections 1413a and 1414 in addition to the unfunded liability amortization payment. The DoD Board of Actuaries (the Board) approves methods and assumptions used to determine the amounts for contributions by the U.S. Treasury and the Military Services, and the Secretary of Defense directs the Secretary of Treasury to make the required payment.

## **Assumptions**

The Board sets the long-term economic assumptions for each valuation performed for funding purposes. Prior to FY 2010, the same long-term assumptions were used for the financial statement valuations. The distinction between the two different valuations is discussed further below.

	Inflation (COLA)	Salary	Discount
FY 2017 financial statement valuation	1.7%	2.1%	3.7%
FY 2017 funding valuation	2.75%	3.25%	5.00%
FY 2018 financial statement valuation	1.5%	2.0%	3.5%
FY 2018 funding valuation	2.75%	3.25%	5.00%

(Note that the term "discount" refers here and throughout this note to the interest rate used to discount cash flows. The terms "interest" rate and "discount" rate are often used interchangeably in this context.)

The difference in the long-term assumptions between funding and financial statement valuations is attributable to SFFAS No. 33. This applicable financial statement standard is discussed further below. Other assumptions used to calculate the actuarial liabilities, such as mortality and retirement rates, were based on a blend of actual experience and future expectations. Because of reporting deadlines and as permitted by SFFAS No. 33, the current year actuarial present value of projected plan benefits for the MRF financial statement is rolled forward from the prior year valuation results as reported in the OACT report "Valuation of the Military Retirement System" using generally accepted actuarial methods. Modifications are made as necessary to adjust liabilities to a financial statement basis.

The effects of changes during the year in major factors such as actual pay raises and COLAs have been incorporated in the roll-forward adjustment. In calculating the FY 2018 "roll-forward" actuarial liability, the following assumptions were used:

	Inflation (COLA)	Salary	Interest / Discount
FY 2018	2.0% (actual)	2.4% (actual)	3.7%
FY 2019	2.8% (estimated)	2.6% (estimated)	3.5%
Long-Term	1.5%	2.0%	3.5%

For purposes of the Fund's financial reporting, this roll-forward process is applied annually.

Contributions to the MRF are calculated using appropriate actuarial methods so as to maintain long-term Fund solvency. This means there will be sufficient funds to make all benefit payments to eligible recipients each year, and the Fund balance is projected to eventually equal the actuarial liability; i.e., all unfunded liabilities are liquidated. In order to accomplish this objective, normal costs are calculated to fully fund the current year projected liability for military personnel. In addition, amortization payments are calculated to fund liabilities that were present at plan inception (initial unfunded liability) and any emerging actuarial gains or losses. Because of "sequestration," OMB required a \$668 million reduction to the actuarially determined contribution made to the MRF at the beginning of FY 2018. However, the Board chose to amortize this shortfall over one year as an experience loss, effectively putting MRF funding at the beginning of FY 2019 back to where it would have been without the sequestration.

The initial unfunded liability of the program was amortized over a 50-year period through the FY 2007 payment. At its August 2007 meeting, the Board decided to decrease the period over which the initial unfunded liability is fully amortized by 8 years. The Board's decision was made to ensure, at a minimum, the amortization payment covered the interest on the unfunded actuarial liability. Therefore, starting with the FY 2008 payment, the initial unfunded liability is being amortized over a 42-year period, with the last payment expected to be made October 1, 2025. All subsequent gains and losses experienced by the system are amortized over a period determined by a weighted average using 30 years for the new gain or loss and the remaining period for the existing unamortized balance. Chapter 74 of Title 10, U.S.C., requires the Board approve the methods and assumptions used to (1) compute actuarial costs and liabilities for funding purposes, (2) amortize the initial unfunded liability, and (3) amortize all actuarial gains and losses. The Board is a Federal Advisory Committee appointed by the Secretary of Defense.

SFFAS No. 33, as published on October 14, 2008, by the FASAB requires the use of a yield curve based on marketable U.S. Treasury securities to determine the discount rates used to calculate actuarial liabilities for federal financial statements. Historical experience is the basis for expectations about future trends in marketable U.S. Treasury securities.

The statement is effective for periods beginning after September 30, 2009, and applies to information provided in general purpose federal financial statements. It does not affect statutory or other special-purpose reports, such as pension or Other Retirement Benefit reports. It requires a minimum of five periodic rates for the yield curve input and consistency in the number of historical rates used from period to period. It permits the use of a single average discount rate if the resulting present value is not materially different from what would be obtained using the yield curve.

OACT annually performs two MRF valuations. The primary one is for funding purposes—this valuation is governed by Chapter 74 of Title 10 U.S.C. and must use methods and assumptions approved by the Board. The other is for financial statement purposes and is governed by FASAB standards. For the September 30, 2018, financial statement valuation, OACT determined a single equivalent discount rate of 3.5% by using a 10-year average of quarterly zero coupon Treasury spot rates. These spot rates are from the U.S. Department of the Treasury-Office of Economic Policy's 10-year Average Yield Curve for Treasury Nominal Coupon Issues (TNC yield curve) representing average rates from April 1, 2008, through March 31, 2018. The same spot rate data source was used in production of last year's financial statements. In the summer of 2018, the Board approved a discount rate of 5.00% for the September 30, 2018, funding valuation, which differs from the SFFAS equivalent rate by 150 basis points. Using the SFFAS No. 33 long-term economic assumptions (as compared to Board assumptions) increases the MRF actuarial liability by 5.8%.

# **Military Services Contributions**

The contributions from the Military Services are the product of basic pay and normal cost percentages (NCPs) determined in accordance with the methods and assumptions approved by the Board. Basic pay generally increases each year, and on January 1, 2018, there was a 2.4% across-the-board basic pay increase. The NCPs for FY 2018 were promulgated by the Board in their July 2016 letter (and later revised in their July 2017 letter): 28.4% (full-time) and 22.6% (part-time). The NCPs for FY 2019 were originally promulgated by the Board in their July 2018 letter): 30.4% (full-time) and 24.7% (part-time). The above NCPs are based on the Board's funding valuation, not the financial statement valuation, and are calculated without regard to the concurrent receipt provisions of Sections 1413a and 1414 of Title 10, U.S.C.

# Market Value of MRF's Securities

The market value of MRF's nonmarketable, market-based securities as of September 30, 2018 totaled \$831.2 billion. This amount is also reported on Note 4, Investments and Related Interest.

Note 8. Other Liabilities						
As of September 30			2018			
	Noncurrent Liability	Τ	Current Liability		Total	
(Amounts in thousands)						
Intragovernmental						
Custodial Liabilities	\$	0	\$	3,618	\$	3,618
Total Intragovernmental		0		3,618		3,618
Contingent Liabilities		0		274		274
Total Other Liabilities	\$	0	\$	3,892	\$	3,892
As of September 30			2017			
	Noncurrent Liability		Current Liability		Total	
(Amounts in thousands)						
Intragovernmental						
Custodial Liabilities	\$	0	\$	3,377	\$	3,377
Total Intragovernmental		0		3,377		3,377
<b>Contingent Liabilities</b>		0		261		261
Total Other Liabilities	\$	0	\$	3,638	\$	3,638

### Information Related to Other Liabilities

Intragovernmental Custodial Liabilities represent a liability for the MRF comprised of interest, penalties, and administrative charges to be collected on behalf of U.S. Treasury. This amount is also reported as a nonfederal accounts receivable on Note 2, Nonentity Assets.

Nonfederal Other Liabilities represent contingent liabilities payable by the DoD for estimated death payments. These liabilities cover the retiree benefits not paid by the VA during the month of death. This amount is also reported on Note 6, Liabilities not Covered by Budgetary Resources, and disclosed in Note 9, Commitments and Contingencies.

# Note 9. Commitments and Contingencies

## Information Related to Commitments and Contingencies

Currently there are no known contingent liabilities pending legal action.

The MRF is a party to one potential legal action related to DoD CRSC Boards' application of the Barring Act (31 USC 3702) by applying the six year statute of limitations to retroactive CRSC awards. The Office of General Counsel is unable to determine whether an adverse decision is reasonably possible or if there will be a loss. The range of possible loss related to this pending contingency is unable to be determined. Disclosure of this contingency should not be construed as concurrence with, or acceptance of, a potential liability that is contingent upon the results of future litigation.

The Military Retirement Fund has an estimated contingent liability of \$274 thousand that is measurable and probable and, therefore, has been recorded in the accounting records. These liabilities cover the retiree benefits not paid by the Department of Veterans Affairs during the month of death. This amount is also reported on Note 8, Other Liabilities.

Note 10. Disclosures Related to the Statements of Net Cost					
Intragovernmental Costs and Exchange Revenue					
As of September 30		2018		2017	
(Amounts in thousands)					
Military Retirement Benefits					
Gross Cost	\$	105,679,515	\$	82,179,926	
Less: Earned Revenue Losses/(Gains) from Actuarial Assumption Changes	\$	(138,620,148)	\$	(127,451,033)	
for Military Retirement Benefits	\$	2,069,658	\$	52,910,482	
Total Net Cost	\$	(30,870,975)	\$	7,639,375	

### Information Related to the Statement of Net Cost

The Statement of Net Cost (SNC) represents the net cost of programs and organizations of the MRF that are supported by an appropriation or another means. The intent of the SNC is to provide gross and net cost information related to the amount of output or outcome for a given program or organization administered by a responsible reporting entity.

Intragovernmental costs and revenue represent transactions made between two reporting entities within the federal government. Public costs and revenues are exchange transactions made between the reporting entity and a nonfederal entity.

Intragovernmental Earned Revenue is comprised of the following amounts:

### **Intragovernmental Earned Revenues for Program Costs**

(\$ in Billions)	FY 2018	FY 2017
1. Military Service Contributions as a Percentage of Base	\$ 18.4	\$ 18.3
Pay		
2. Annual Treasury Unfunded Liability Payment	82.9	81.2
3. Annual Treasury Normal Cost Payment	6.8	6.8
4. Interest on Investments	30.5	21.2
Total	\$ <u>138.6</u>	\$ <u>127.5</u>

The MRF complies with SFFAS No. 33, "Pensions, Other Retirement Benefits, and Other Postemployment Benefits: Reporting the Gains and Losses from Changes in Assumptions and Selecting Discount Rates and Valuation Dates."

Note 11. Disclosures Related to the Statements of Changes in Net Position						
Reconciliation of Appropriations on the Statement of Budgetary Resources to Appropriations Received on the Statement of Changes in Net Position						
As of September 30		2018		2017		
(Amounts in thousands)						
Appropriations, Statement of Budgetary Resources Appropriations Received, Statement of Changes in Net	\$	59,036,578	\$	57,696,229		
Position		0		0		
Total Reconciling Amount	\$	59,036,578	\$	57,696,229		
Items Reported in Net Cost of Operations, Statement of Changes in Net Position						
Trust and Special Fund Receipts	\$	59,036,578	\$	57,696,229		
Total Reconciling Items	\$	59,036,578	\$	57,696,229		

There was a difference of \$59.0 billion between Appropriations Received on the Statement of Changes in Net Position (SCNP) and Appropriations on the Statement of Budgetary Resources (SBR). The MRF records contributions as revenue on the SCNP, while contributions are recorded as Appropriations on the SBR. This is in accordance with OMB reporting requirements.

# Note 12. Disclosures Related to the Statements of Budgetary Resources

## Information Related to the Statement of Budgetary Resources

The MRF reported \$59.0 billion of direct obligations that are exempt from apportionment.

MRF reported \$82.9 billion in distributed offsetting receipts. Distributed offsetting receipts are collections credited to MRF that offset gross outlays and are comprised of the annual unfunded liability amortization contribution from U.S. Treasury.

P.L. 98-94, *The Defense Authorization Act of 1984*, authorized MRF and provided a permanent, indefinite appropriation.

The MRF's unobligated balances of budget authority represent the portion of trust fund receipts collected in the current FY that exceeds (1) the amount needed to pay benefits or other valid obligations and (2) the receipts temporarily precluded from obligation by law. The receipts, however, are assets of MRF and are available for obligation as needed in the future.

There was a difference of \$59.0 billion between Appropriations Received on the SCNP and Appropriations on the SBR. The MRF records contributions as revenue on the SCNP, while contributions are recorded as Appropriations on the SBR. This is in accordance with OMB reporting requirements. Refer to Note 11, Disclosures Related to the Statement of Changes in Net Position for further information.

There are no material differences between amounts reported on the SBR and the SF-133, Report on Budget Execution.

Note 13. Reconciliation of Net Cost of Operations to Budget					
As of September 30					
		2018		2017	
(Amounts in thousands)					
Resources Used to Finance Activities:					
Budgetary Resources Obligated:					
Obligations incurred	\$	59,036,578	\$	57,696,229	
Obligations net of offsetting collections and recoveries	\$	59,036,578	\$	57,696,229	
Less: Offsetting receipts (-)		(82,877,000)		(81,192,000)	
Net obligations	\$	(23,840,422)	\$	(23,495,771)	
Total resources used to finance activities	\$	(23,840,422)	\$	(23,495,771)	
Total resources used to finance the Net Cost	\$	(23,840,422)	\$	(23,495,771)	
of Operations					
Components of the Net Cost of Operations that will					
not Require or Generate Resources in the Current Perio	d:				
Components Requiring or Generating Resources in Future					
Period:					
Other (+/-)		48,708,834		77,396,817	
Total components of Net Cost of Operations that will	\$	48,708,834		77,396,817	
Require or Generate Resources in future periods					
Components not Requiring or Generating Resources:					
Other (+/-)	<u>^</u>		•	(40.050.000)	
Trust Fund Exchange Revenue	\$	(55,743,148)	\$	(46,259,033)	
Other		3,761		(2,638)	
Total Components of Net Cost of Operations	\$	(55,739,387)	\$	(46,261,671)	
that will not Require or Generate Resources	¢		¢		
Total components of Net Cost of	\$	(7,030,553)	\$	31,135,146	
Operations that will not Require or					
Generate Resources in the current period	\$	(30,870,975)	¢	7,639,375	
Net Cost of Operations	Ф 	(30,070,975)	\$	1,039,375	

#### Information Related to the Reconciliation of Net Cost of Operations to Budget

Components not Requiring or Generating Resources: Other - Trust Fund Exchange Revenue displays revenue from interest income and contributions to the fund from services (for retirement benefits earned by current service members) and U.S. Treasury (for concurrent receipts); Other displays the change in accounts receivable since the beginning of both FY 2018 and FY 2017 representing refunds receivable and changes in bad debt for erroneous payments to military retirees or their survivors.

#### Note 14. Subsequent Events

Subsequent events have been evaluated from the balance sheet date through November 6, 2018 which is the date the financial statements were available to be issued. Management determined that there were no other items to disclose as of September 30, 2018.

**Other Information** 

# SUMMARY OF FINANCIAL STATEMENT AUDIT AND MANAGEMENT ASSURANCES

### Table 1.

Summary of Financial Statement Audit

Audit Opinion	Unmodified					
Restatement	No					
Material Weaknesses	Beginning	New	Resolved	Consolidated	Ending Balance	
	Balance					
No material weaknesses	0	0	0	0	0	
Total Material Weaknesses	0	0	0	0	0	

## Table 2.

Summary of Management Assurances

Effectiveness of Internal Controls over Financial Reporting (FMFIA § 2)							
Statement of Assurance			Unmodified				
Material Weaknesses	Beginning	New	Resolved	Consolidated	Re-	Ending	
	Balance				assessed	Balance	
No material weaknesses	0	0	0	0	0	0	
Total Material Weaknesses	0	0	0	0	0	0	

### Table 3.

Conformance with financial management system requirements (FMFIA § 4)

Statement of Assurance	Unmodified					
Non-Conformances	Beginning Balance	New	Resolved	Consolidated	Reassessed	Ending Balance
Total non-conformances	0	0	0	0	0	0

Compliance with Section 803(a) of the Federal Financial Management Improvement Act							
(FFMIA)							
	Agency	Auditor					
1. Federal Financial Management	No lack of compliance	No lack of compliance					
System Requirements	noted	noted					
2. Applicable Federal Accounting	No lack of compliance	No lack of compliance					
Standards	noted	noted					
3. USSGL at Transaction Level	No lack of compliance	No lack of compliance					
	noted	noted					

### **PAYMENT INTEGRITY**

The MRF public accounts receivable (net of Allowance for Estimated Uncollectibles), \$129.1 million, consists of claims for payment from military retirees or their survivors for erroneous amounts previously paid. This equates to less than 0.02% of the total assets and approximately 0.2% of the annual benefit outlays.

The Improper Payments Information Act of 2002, as implemented by OMB Circular A-123, Appendix C, Requirements for Payment Integrity Improvement, requires Federal agencies to review all programs and activities annually and identify those that may be susceptible to significant erroneous payments (i.e., programs with erroneous payments exceeding both \$10 million and 1.5% of program payments). The terms improper and erroneous are used interchangeably. An improper payment occurs when the funds go to the wrong recipient, the recipient receives the incorrect amount of funds, or the recipient receives payment for an ineligible service. Improper payments also include duplicate payments and payments for services not received.

Based on the individual assurances from DFAS and OACT, the MRF's risk assessment addresses the effectiveness of internal controls in place to prevent improper payments (such as prepayment reviews) as well as system weaknesses identified internally or by outside audit activities. While MRF's improper payment percentages are extremely low, numerous pre- and post-payment controls further minimize and eliminate improper payments.

Payments to deceased retirees continue to be the highest risk for improper payments in military retired pay. In certain situations, payment to deceased retirees is unavoidable due to payment cycle dates and the fact that notifying a payroll activity is not likely to be the first action for next-of-kin at the time of a retiree's passing. A review of confirmed payments to deceased retirees in FY 2008 indicated the Department recovered 96% of the overpayment amounts within 60 days, demonstrating the effectiveness of controls within the retired pay system once a retiree's death confirmation is received and processed for final disposition.

The MRF's control processes to prevent, identify, and reduce overpayments to deceased retirees include a series of periodic eligibility notifications, early detection data mining efforts, and partnerships with other Federal and state entities. The MRF takes a proactive approach, routinely comparing retired and annuity payroll master file databases to Social Security Administration "deceased" records and periodically comparing records with the Office of Personnel Management deceased files. "Ad hoc" death match file comparisons are also conducted with the VA's cemetery database files and with individual states (e.g., Texas, California, Florida) with sizable retiree and annuitant populations. Retirees identified as deceased in these comparisons must validate their continued eligibility, or the accounts are suspended.

Certifying officer legislation holds certifying and disbursing officers accountable for government funds. In accordance with section 2773a of Title 10, U.S.C., pecuniary liability attaches automatically when there is a fiscal irregularity, i.e., (1) a physical loss of cash, vouchers, negotiable instruments, or supporting documents, or (2) an improper payment. Efforts to recover from a recipient must be undertaken in accordance with the debt collection procedures in Volume V, Chapters 29 and 30, of the DoD Financial Management Regulation (FMR).